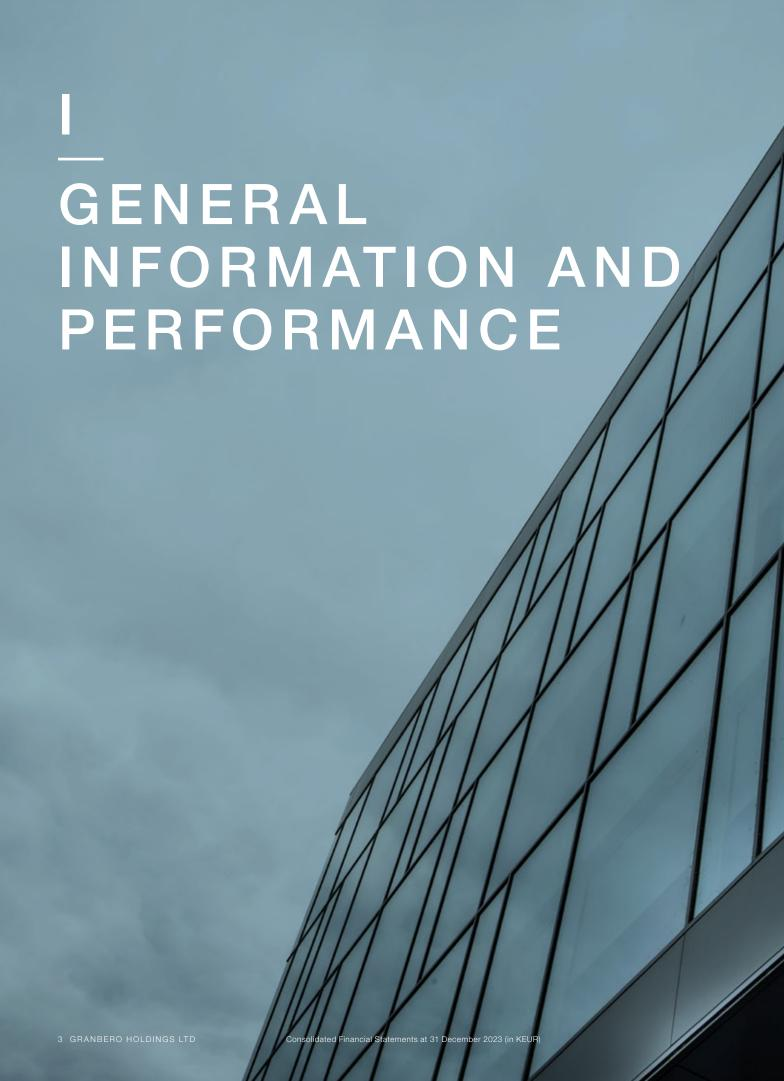


Approved by Management with the independent Auditor's opinion

CONTENTS

. G	ENERAL INF	FORMATION AND PERFORMANCE	3
I. II	RS CONSO	LIDATED FINANCIAL STATEMENTS	11
	A.	Consolidated statement of financial position	12
	B.	Consolidated statement of profit or loss and other comprehensive income	13
	C.	Consolidated statement of changes in equity	14
	D.	Consolidated cash flow statement	15
	E.	Segment information	16
	note 1.	Summary of significant accounting policies	17
	note 2.	Financial risk management	32
	note 3.	Critical accounting estimates and judgements	37
	note 4.	List of subsidiaries	39
	note 5.	Group structure	41
	note 6.	Investment Property	43
	note 7.	Property Development Inventory	47
	note 8.	Equity accounted investees	48
	note 9.	Non-current receivables & prepayments and current trade & other receivables	48
	note 10.	Derivatives	50
	note 11.	Cash and cash equivalents	50
	note 12.	Share capital and share premiums	51
	note 13.	Reserves and retained earnings	52
	note 14.	Interest-bearing loans and borrowings	52
	note 15.	Financial instruments	60
	note 16.	Leases	62
	note 17.	Deferred taxes	63
	note 18.	Other non-current liabilities	65
	note 19.	Trade and other payables	65
	note 20.	Current tax liabilities	66
	note 21.	Revenue	66
	note 22.	Other items included in operating profit/loss	67
	note 23.	Cost of Property Development Inventories	68
	note 24.	Finance income and finance costs	69
	note 25.	Income taxes	69
	note 26.	Contingent liabilities and contingent assets	71
	note 27.	Commitments	72
	note 28.	Related party transactions	74
	note 29.	Events after balance sheet date.	77
	note 30.	Auditor's Report	79



1. BUSINESS ACTIVITIES AND PROFILE

Granbero Holdings Ltd (as the legal Cyprus entity with all its Polish subsidiaries) represents the Polish activities of the Ghelamco Group, a leading European real estate investor mainly active in the offices, residential, leisure, retail and logistics markets.

Ghelamco group maintains a high quality internal control regarding agreed milestones over all its project development phases amongst others: land purchase, planning, coordinating the construction phase and sale or lease. Its projects combine prime and strategic locations with efficient and aesthetically inspiring designs, in compliance with the highest ESG standards, and correct timing. Sustainable real estate has been for the Ghelamco group a number one priority for over a decade.

Ghelamco group's successes are generated by the group's professional and enthusiastic staff that is driven by the vision and passion as well as the sound ambition of its management.

Ghelamco group is one of the largest commercial property developers and investors in Belgium and Poland and has realised a steep growth over the last decades. The group's market position has been recognized by numerous prestigious awards, collected over several years and granted both to the company and to many of its projects. Ghelamco became a renowned brand within the real estate market.

In Poland, the project Warsaw UNIT won the award as the The Best Certified Ecological Building at the PLGBC Green Building Awards. The PLGBC Green Building Awards recognizes special involvement in the development of sustainable construction in Poland, and the competition also aims to raise awareness of this development among participants of the construction market in Poland and around the world. The Warsaw Unit is a combination of modernity, unique architecture, ecological aspects and advanced technology.

Furthermore, The Bridge won a CEE Investment Award in the category Future Project of the Year. The jury recognized its consistently successful sustainable development model, exemplified by the soon-to-be-delivered The Bridge office development in Warsaw.

In addition, the Craft project won the IAA Golden Compass Award as the best office investment of the year. The editorial jury appreciated Craft for its unique architecture referring to the tradition of the region, cutting-edge technological solutions, ecological character and extensive certification process of the project, including BREEAM, WELL, SmartScore and WiredScore.

Ghelamco Group's business activities are structured in four major holdings under common control of the ultimate beneficial owners (jointly referred to as "Ghelamco" or "the Consortium"):

- Ghelamco Group NV acts as the "Investment Holding" and comprises resources invested in the realization of sustainable real estate projects in Belgium, France, UK and Poland and the intra-group financing vehicles, which may also to a certain extent provide funding to the other holdings – hereafter the "Ghelamco Group" or the "Group";
- International Real Estate Services NV acts as the "Development Holding" and represents international entities that provide construction, engineering and development services to the Investment Holding (and to an extent to third parties);
- Deus NV is the "Portfolio Holding" which groups the other activities and real estate investments controlled by the ultimate shareholders;
- Ghelamco European Property Fund NV is the "Long-term Investment Holding"
 and comprises the real estate projects that are kept for capital appreciation and as
 income generating products for a longer period of time. The fund is not regulated
 but acts as a separate legal entity within the consortium group.

2. LEGAL STATUS

Granbero Holdings Ltd (the "Company" or "Granbero Holdings") is the holding company of the Polish activities of Ghelamco Group NV, which is in turn the holding company of the Investment Group. Granbero Holdings Ltd, together with its subsidiaries (also the "Company") (Note 5), constitute the reporting entity for the purpose of these financial statements.

Granbero Holdings Ltd is a limited liability company registered under Cypriot law, with its registered office at Arch. Makariou III, 229, Meliza Court, 3105 Limassol, Cyprus.

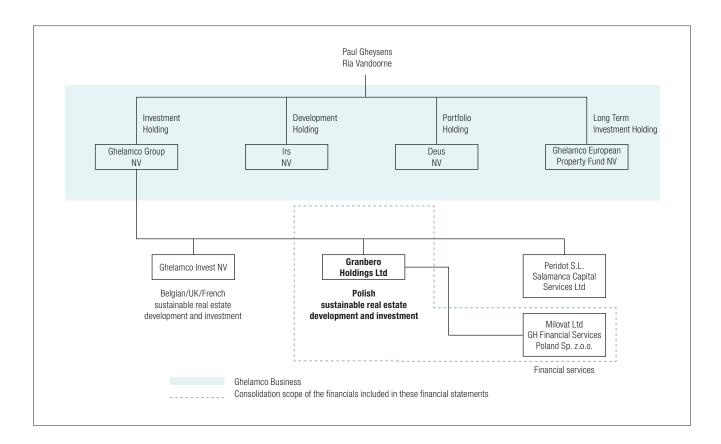
The Company is registered in the Cypriot commercial register under the number HE183542.

3. CONSOLIDATION SCOPE

These consolidated financial statements comprise the resources and activities of Granbero (i.e. of the Company and its direct and indirect legal subsidiaries).

At 31 December 2023 (the reporting date), all assets and liabilities of the reporting entity (the Company and its direct and indirect legal subsidiaries) are legally linked through the corporate structure as detailed in Note 5 Group Structure.

All assets, liabilities, income and expenses that represented an integral part of the Granbero Holdings activities, are included in the accounts of the legal subsidiaries of the Company at 31 December 2023 and at 31 December 2022.



4. STAFFING LEVEL

Given its nature, there is limited employment in the Company. The construction, engineering and other related services are mainly provided to the Company by the Development Holding's legal subsidiaries. Ghelamco as a whole employed 229 people on 31 December 2023 (vs. 245 on 31 December 2022).

5. BOARD AND MANAGEMENT COMMITTEE

Members of the Board and management committee of the Company as of 31 December 2023:

- Mr. Frixos Savvides Executive director and member of the management committee
- Mr. Stavros Stavrou Executive director and member of the management committee
- Mr. Christakis Klerides Executive director
- · Ms. Eva Agathangelou Director

The statutory board of the Polish entities consists of 7 to 11 board members including: President, the Managing Director and the local Financial, Commercial, Legal, Technical, Investment and Sustainability Directors.

The Members of the Board actively coordinate and supervise the different Polish teams and support them

6. BUSINESS ENVIRONMENT AND RESULTS

2023 PERFORMANCE AND RESULTS

The worldwide economy is gradually rebounding from the impacts of the pandemic, Russia's invasion of Ukraine, and the cost-of-living challenges in the last 3 years. Looking back, the resilience displayed has been truly impressive. The turmoil in the energy and food markets due to the war, as well as the extraordinary measures taken by central banks globally to counter historically high inflation rates, the global economy has decelerated but has not come to a complete halt. The Company is therefore convinced that the worst of the sharp industrial slowdown is passing. The past economic circumstances and implementation of strategic decision to dispose certain assets (disposal of Postepu plot with a loss of 4.3 MEUR, Nowe Centrum Lodzi plot with a loss of 13.9 MEUR, the sale of Hub hotel with a loss of 12.9 MEUR) were reflected in the Company's 2023 accounts with an operating loss of 51,679 KEUR. The result is primarily the effect of the losses on the revaluation of Investment Property 33,462 KEUR (including a provision for loss of 19.9 MEUR on the sale of the Craft project in Katowice), in connection with the yield decompression in the European markets, characterized by protracted price discovery processes across all asset types. The slow down of sale of offices projects as well as residential units will continue putting pressure on yields negatively. The Company was able to generate sufficient revenue on residential projects which generated profit reducing the negative impact of the losses on the revaluation of Investment Property. Despiste the result of 2023 to a certain extent, the Company kept the focus on its development and commercial activities in its core market. After a systematic decline in space under construction that has continued since the outbreak of the pandemic in 2020, in the current year we have seen a reversal of the trend and the launch of new development offices. The limited choice in the office market, coupled with significantly reduced levels of newly supplied office space, means that many companies and organizations face a challenging decision regarding their office location. The limited supply and the high costs of adapting old office space poses a considerable challenge for tenants seeking office space, as their choices continue to narrow. In this martket the Company is developing sustainable offices of the highest quality. Sustainability and the ESG is becoming increasingly important to developers in the property market. There is an increased focus on sustainability and green building practices, advancements in technology intergration within projects, and adaptation to changing market demands. There is the general expectation that buildings that minimise environmental impact through all parts of the building life cycle and focus on improved health and wellbeing for their occupiers may retain value over a longer term. The Company is a front runner in the development of modern A-class office buildings complying with the highest ESG requirements, amongst others technical and environmental innovations. In respect of the climate objectives the Company developed photovoltaic farms which will produce clean electricity and will power the office buildings of the Company. The Company's positioning will continue to be the key driver in this class of buildings, as the Company's projects portfolio remains attractive to potential investors and tenants. The Company continued to invest in high-performance projects (mainly Warsaw UNIT, the Bridge, Vibe Phase 1 and 2, and Kreo as well as its residential projects Groen and Bliskie Piaseczno), resulting in the creation of significant added value on its current projects portfolio. The solvency ratio decreased to 57.7% as at 31 December 2023 (vs 63.9% at 31 December 2022).

Land bank

In Poland, following strategic decision, the Company in 2023 redefined its existing land bank.

Development and construction

During 2023, the Company further invested in the following projects in Poland:

- · Finalisation of the fit-out works for the respective tenants in the delivered project Warsaw UNIT, approx. 59,000 sqm offices project comprising 46 floors and 400 parking spaces, at Rondo Daszynskieg. The Warsaw UNIT is the first project in Poland to be certified WELL v2 Core and Shell; which confirms the highest quality of building design as to health, convenience and employee comfort. The Warsaw UNIT is also the first project on the market, equipped with anti-pandemic solutions to prevent or act in emergency situations. The building has a WELL Health-Safety Rating certificate, WELL on the Platinium level, and a BREEAM certificate on the Oustanding level. The complex is also certified as 'Building without Barriers', confirming the full architectural accessibility and friendliness for all users of the buildings, including people with disabilities, parents with children, the elderly and people with temporary disabilities. Occupancy permit was obtained in March 2021. The intensified commercialization of the project has been successful to date, as currently approx. 96% of the available space has been (pre-) leased. The project is located in a recognised business area with attracting numerous international corporations, as well as dynamic Polish firms, benefiting from a highly developed transport infrastructure including metro and numerous tram lines and bus routes. Additionally, the close proximity of numerous office, retail and touristic schemes, gives the location a primary rating.
- Following the receipt of the occupancy permit in November 2023 for the sold-out second phase of **GROEN**, approx. 7,600 sqm of residential space (48 units), delivery and hand-over to the resp. buyers will be done in March 2024. The project consists of 5 phases for a total of 24,800 sqm of residential units.
- Following the obtained building permit in September 2022 and the start of the construction works immediately thereafter, the construction works for the development of the VIBE (previously: Towarowa) project, offering two office and commercial buildings in the Warsaw Wola District, with approx. 15,000 sqm and 40,000 sqm of office/commercial space and a car park with approx. 110 and 380 parking spaces, are well advanced. The building will consist of a modern A-class office

building that complies with ESG requirements. The project is located in the immediate vicinity of Warsaw Central Business District

- The continuation of the construction works of **The Bridge** in Warsaw on Plac Europejski (comprising an approx. 47,500 sqm new office tower and the renovation of an approx. 4,600 sqm existing office building). The Property is located in the central part of Warsaw, in the dynamically developing Wola district, a key business centre in Warsaw with a high concentration of office buildings. This part of Warsaw is fast becoming a new centre for office buildings.
- The continuation of the fit out works of the Kreo project at Wadowicka Street in Krakow (9-storey office project which is to offer approx. 23,700 sqm of office space and retail functions on the ground floor and 325 parking spaces), an occupancy permit was obtained in August 2023.
- Further the construction works of phase 1 (approx. 9,500 sqm residential units) of the **Bliskie Piaseczno** project were carried out and a valid occupancy permit for the phase 1 was obtained in June 2023. Phase 1 was fully sold out for the apartments and 64.5% for the retail units. The construction works of phase 2, started in September 2023, are well advanced (approx. 6,800 sqm residential units). The commercialisation of phase 2 of the project has been successful with a (pre-)sale rate of 34.4%. This project is located in Sródmiescie district, the district is home to the most important governmental and municipal institutions, headquarters of international companies as well as higher education and cultural institutions.

In addition, the Company has expanded its portfolio through a number of acquisitions and/or has secured some positions:

• In December 2023, Ghelamco Poland Holding Sp.z.o.o. acquired a minimum stake of 4.77% in a related party, Ghelamco Invest NV, for an amount of 17.4 MEUR. The management has opted to invest in Ghelamco Invest NV, as the company is exploring new techniques such as datacenters resulting in building up expertise that can be shared with her Polish operations. The Polish operations of the group will be able to take a headstart in applying these techniques in their territory.

(Pre-)leasing and occupation of projects:

Ghelamco is aware of the challenges and/or difficulties that some of its customers may be facing as well as the current macro-economic headwinds and rising interest rates. Ghelamco is monitoring the situation closely and is confident that due to its resilient business model any impact will be reduced to the minimum. Despite the uncertain circumstances, Ghelamco was able to sign lease agreements for the following projects: for the Kreo project lease agreements for 24% of GLA were signed and for the VIBE project lease agreements for 80% of GLA were signed (including expansions). For the Warsaw UNIT (+/- 59,000 sqm) the lease rate is currently at approx. 96%.

Divestures

On 18 December 2023, the Warsaw HUB Hotel was sold to the French Fund Corum XL. The sale was structured as an asset deal, based on a transaction value of 69 MEUR.

The Warsaw HUB hotel, a 21-storey tower, managed by the IHG Hotels & Resorts chain, with a 212-room Crowne Plaza and a 218-room Holiday Inn Express with a total space of ca. 19,800 sqm and 305 sqm retail unit on the ground level. The building also houses the Nova Wola restaurant, Signature Bar in the lobby, The Roof skybar on the 21st floor, a gym, sauna and a conference centre with 30 rooms covering more than 1,400 sqm. Ghelamco Hotel will remain the tenant of both hotels.

The hotel has a WELL Health-Safety Rating certificate and a BREEAM certificate on the

Excellent level. The complex is also certified as 'Building without Barriers', confirming the full architectural accessibility and friendliness for all users of the buildings, including people with disabilities, parents with children, the elderly and people with temporary disabilities.

Futhermore, the Company sold the right of perpetual usufruct of the Postepu project, located in Warsaw at 2 Postepu Street, together with the ownership right to buildings and structures located within this property. The transaction value amounted to 55 MPLN.

On December 19, 2023, Ghelamco NCŁ sp. z o.o. sold a property in Łódz for 90 MPLN to Archicom S.A.'s subsidiary, Archicom Łódz sp. z o.o.. The property includes land, buildings, and structures, and all related rights.

Current period's revenues mainly relate to residential sales in Foksal 13/15, Bliskie Piaseczno (phase 1 fully sold out and phase 2 total (pre-) sales of 34.4%), Groen project (phase 2 fully sold out) and to rental income from the Warsaw HUB Hotel (till the moment of sale) and Warsaw Unit.

Subsequent events

Redemption/Issue of Bonds:

After year-end, on 15 January 2024, the company redeemed on maturity date the remaining bonds issue under PPP series for the amount of 176,591 KPLN.

On 15 January 2024, the company redeemed on maturity date the remaining bonds issue under PPR series for the amount of 19,515 KPLN.

On 15 January 2024, the company redeemed on maturity date the remaining bonds issue under PPS series for the amount of 51,893 KPLN.

On 7 February 2024, the Company issued new bonds for an amount of 125,000 KPLN (series PPZ2). These bonds mature on 15 January 2028 and bear an interest of WIBOR 6M + 5%.

Bank financing:

Furthermore, in February, the company was able to extend its existing senior loan for The Unit project for an additional period of 1.5 years with the possibility of extension for another 1.5 years after meeting the conditions regarding the LTV ratio and debt service.

Acquisitions:

The company acquired additional shares in Ghelamco Invest NV (Belgium) for a stake of 12.7% up to a 17% shareholding which represents a total investment of 64 MEUR, in view of their diversifaction of investments in innovative projects.

Desinvestments:

On March 7, 2024, Erato Sp. z o.o. sold a property in Warsaw for 10 MPLN net to a private investor. The property includes non-residential premises.

In February 2024 Ghelamco Craft Sp.z.o.o has signed a preliminary agreement for sale of the Craft office project.

External equity partner Signal Capital Group at the level of the project Warsaw UNIT: In February 2024, an agreement was closed with the external equity partner Signal Capital Group (Luxembourg) for a participation in the shares (35% of the voting rights) of Apollo Invest Sp.z.o.o.. The equity partner provided additional funding for the expansion of the projects.

Risk factors

Due to its activities, the Company is exposed to a variety of financial and operational risks: including interest rate risk, price risk, credit risk and liquidity risk. Financial risks relate to the following financial instruments: trade receivables, cash and cash equivalents, trade and other payables and borrowings. We refer to section II of the Consolidated Financial Statements for a detailed description of those risk factors.

The Company usually does not use financial instruments to hedge its exposure in connection to those risks.

Outlook

It is the Company's strategy to further diversify its development portfolio by spreading its developments over different real estate segments and/or mixed projects.

For 2024, the Company will continue its sustained growth ambition. Despite the disruptions in the financial and banking sector worldwide creating a wait and see position of investors, the Company has already secured some important positions for sizable new projects for the future.

Financial expenses will continue to rise in 2024 as a result of higher interest rates, higher bank margins and related financial costs. The slow down of sale of offices projects will continue putting pressure on yields negatively, possibly impacting valuations of investments properties at 2024.

The consequences of the current real estate market situation is continuously monitored by the Companies management. The Companies management is confident to minimalize effect of the situation on its financials for 2024.

The Company will also continue to heavily focus on R&D and innovation to monitor and excel in the realisation of its qualitative development projects. Doing so, management is confident that the projects will remain attractive to international tenants and investors.

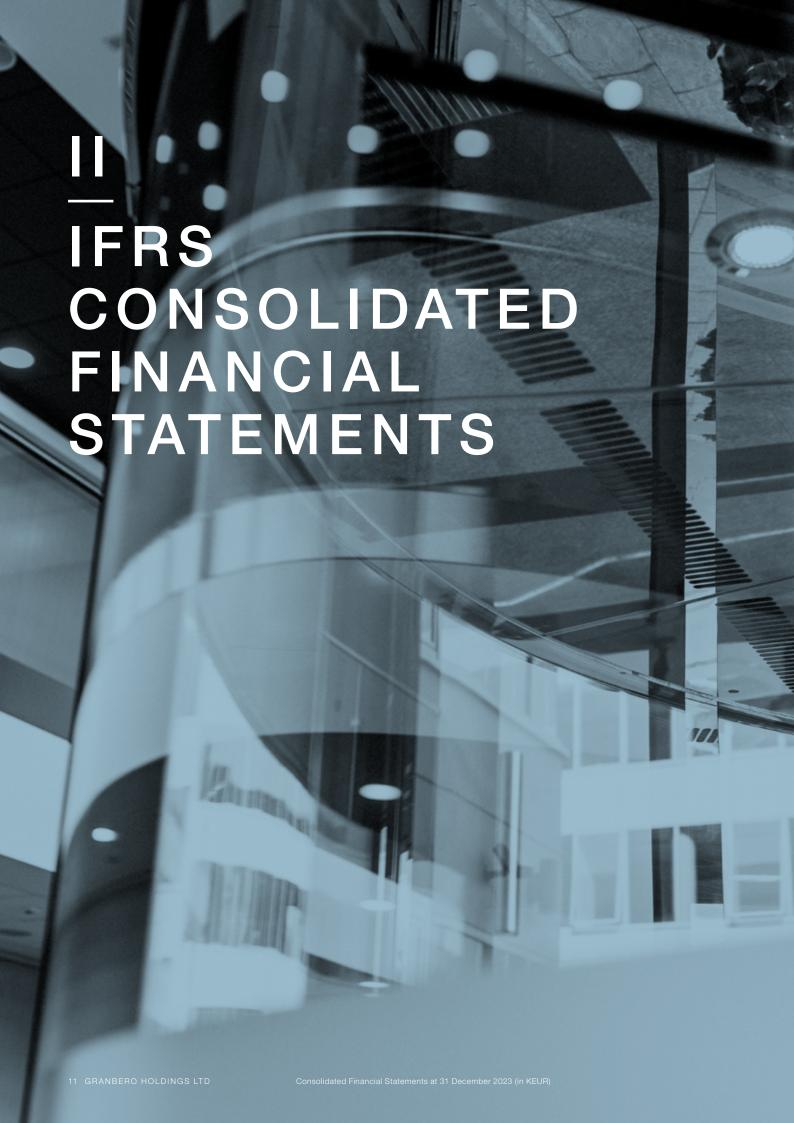
7. NOTICE TO THE READER

This document presents the IFRS Consolidated Financial Statements for the year ended on 31 December 2023, assuming the going concern of the consolidated companies.

As per today, the Company's core business is the development of and investment in commercial and residential properties. The Company's strategy is to keep commercial property in portfolio for rental purposes while residential properties are dedicated for sale.

According to IAS 2, Property Development Inventories have to be measured at the lower of cost and net realizable value. Investment Properties (Under Construction) are carried at fair value.

As such, residential properties are presented as Property Development Inventories. Most of the commercial property is presented as Investment Property. We refer to the notes 6 and 7 in Section II for more details on their presentation.



This document presents the IFRS Consolidated Financial Statements for the year ended on 31 December 2023, assuming the going concern of the consolidated companies and which were approved by the Company's Management on 27 March 2024. The amounts in this document are expressed in thousands of EUR (KEUR), unless stated otherwise.

A. CONSOLIDATED STATEMENT OF FINANCIAL POSITION (IN KEUR)

ASSETS	Note	31/12/2023	31/12/2022
Non-current assets			
Investment Property	6	823,089	786,200
Property, plant and equipment		1,636	2,778
Receivables and prepayments	9	756,905	597,060
Deferred tax assets	17	7,762	2,478
Other financial assets	28	17,207	-84
Total non-current assets		1,606,599	1,388,432
Current assets			
Property Development Inventories	7	55,156	100,553
Trade and other receivables	9	107,892	204,439
Current tax assets		0	
Assets classified as held for sale	6	4,300	4,300
Restricted cash	11	57,037	.,,
Cash and cash equivalents	11	52.682	19,402
Total current assets		277,067	328,694
TOTAL ASSETS		1,883,666	1,717,126
Capital and reserves attributable to the Group's equity holders	Note	31/12/2023	31/12/2022
Share capital	12	67	67
Share capital Share premiums	12 12	67 495,903	67 495,903
Share capital Share premiums Currency Translation Adjustment	12 12 13	67 495,903 14,084	67 495,903 15,526
Share capital Share premiums Currency Translation Adjustment	12 12	67 495,903 14,084 547,134	67 495,903 15,526 571,598
Share capital Share premiums Currency Translation Adjustment	12 12 13	67 495,903 14,084	67 495,903 15,526
Share capital Share premiums Currency Translation Adjustment Retained earnings	12 12 13	67 495,903 14,084 547,134	67 495,903 15,526 571,598
Share capital Share premiums Currency Translation Adjustment Retained earnings Non-controlling interests	12 12 13 13	67 495,903 14,084 547,134 1,057,188	67 495,903 15,526 571,598 1,083,09 4
Share capital Share premiums Currency Translation Adjustment Retained earnings Non-controlling interests TOTAL EQUITY Non-current liabilities	12 12 13 13 13	67 495,903 14,084 547,134 1,057,188 -889 1,056,299	67 495,903 15,526 571,598 1,083,09 4 1,908 1,085,00 3
Share capital Share premiums Currency Translation Adjustment Retained earnings Non-controlling interests TOTAL EQUITY Non-current liabilities Interest-bearing loans and borrowings	12 12 13 13 13	67 495,903 14,084 547,134 1,057,188 -889 1,056,299	67 495,903 15,526 571,598 1,083,09 4 1,908 1,085,003
Share capital Share premiums Currency Translation Adjustment Retained earnings Non-controlling interests TOTAL EQUITY Non-current liabilities Interest-bearing loans and borrowings Deferred tax liabilities	12 12 13 13 13	67 495,903 14,084 547,134 1,057,188 -889 1,056,299 308,746 49,653	67 495,903 15,526 571,596 1,083,094 1,908 1,085,003 421,962 53,662
Share capital Share premiums Currency Translation Adjustment Retained earnings Non-controlling interests TOTAL EQUITY Non-current liabilities Interest-bearing loans and borrowings Deferred tax liabilities Other liabilities	12 12 13 13 13	67 495,903 14,084 547,134 1,057,188 -889 1,056,299 308,746 49,653 4,441	495,903 15,526 571,598 1,083,094 1,085,003 421,962 53,662 2,998
Share capital Share premiums Currency Translation Adjustment Retained earnings Non-controlling interests TOTAL EQUITY Non-current liabilities Interest-bearing loans and borrowings Deferred tax liabilities Other liabilities	12 12 13 13 13 12.2	67 495,903 14,084 547,134 1,057,188 -889 1,056,299 308,746 49,653	67 495,903 15,526 571,596 1,083,094 1,908 1,085,003 421,962 53,662
Share capital Share premiums Currency Translation Adjustment Retained earnings Non-controlling interests TOTAL EQUITY Non-current liabilities Interest-bearing loans and borrowings Deferred tax liabilities Other liabilities Total non-current liabilities Current liabilities Current liabilities	12 12 13 13 13 12.2	67 495,903 14,084 547,134 1,057,188 -889 1,056,299 308,746 49,653 4,441 362,840	495,903 15,526 571,598 1,083,094 1,908 1,085,003 421,962 53,662 2,998 478,623
Share capital Share premiums Currency Translation Adjustment Retained earnings Non-controlling interests TOTAL EQUITY Non-current liabilities Interest-bearing loans and borrowings Deferred tax liabilities Other liabilities Total non-current liabilities Current liabilities Current liabilities	12 12 13 13 13 12.2 14, 17 18	67 495,903 14,084 547,134 1,057,188 -889 1,056,299 308,746 49,653 4,441 362,840	495,903 15,526 571,598 1,083,094 1,085,003 421,962 53,662 2,998
Share capital Share premiums Currency Translation Adjustment Retained earnings Non-controlling interests TOTAL EQUITY Non-current liabilities Interest-bearing loans and borrowings Deferred tax liabilities Other liabilities Total non-current liabilities Current liabilities Current liabilities Total and other payables	12 12 13 13 13 12.2	67 495,903 14,084 547,134 1,057,188 -889 1,056,299 308,746 49,653 4,441 362,840	495,903 15,526 571,598 1,083,094 1,908 1,085,003 421,962 53,662 2,998 478,623
Share capital Share premiums Currency Translation Adjustment Retained earnings Non-controlling interests TOTAL EQUITY Non-current liabilities Interest-bearing loans and borrowings Deferred tax liabilities Other liabilities Total non-current liabilities Current liabilities	12 12 13 13 13 12.2 14, 17 18	67 495,903 14,084 547,134 1,057,188 -889 1,056,299 308,746 49,653 4,441 362,840	495,903 15,526 571,598 1,083,094 1,908 1,085,003 421,962 53,662 2,998 478,623
Share capital Share premiums Currency Translation Adjustment Retained earnings Non-controlling interests TOTAL EQUITY Non-current liabilities Interest-bearing loans and borrowings Deferred tax liabilities Other liabilities Total non-current liabilities Current liabilities Trade and other payables Current tax liabilities Interest-bearing loans and borrowings	12 12 13 13 13 12.2 14. 17 18	67 495,903 14,084 547,134 1,057,188 -889 1,056,299 308,746 49,653 4,441 362,840 111,131 3,573	67 495,903 15,526 571,598 1,083,094 1,908 1,085,003 421,962 53,662 2,998 478,623 68,388 1,130
	12 12 13 13 13 12.2 14. 17 18	67 495,903 14,084 547,134 1,057,188 -889 1,056,299 308,746 49,653 4,441 362,840 111,131 3,573 349,823	67 495,903 15,526 571,598 1,083,094 1,908 1,085,003 421,962 53,662 2,998 478,623

B. CONSOLIDATED STATEMENT OF PROFIT OR LOSS AND OTHER COMPREHENSIVE INCOME

CONSOLIDATED STATEMENT OF PROFIT OR LOSS	Note	31/12/2023	31/12/2022
Revenue	21	76,856	52,221
Other operating income	22	9,469	33,538
Cost of Property Development Inventories	23	-60,275	-17,170
Employee benefit expense		-1,386	-1,354
Depreciation amortisation and impairment charges		-22	-58
Gains from revaluation of Investment Property	6	-33,462	48,947
Other operating expense	22	-42,903	-49,277
Share of results in equity accounted investees (net of tax)		44	-25
Operating result, incl. Share of profit in equity accounted			
investees, net of tax - result		-51,679	66,822
Finance income	24	55,740	19,600
Finance costs	24	-37,200	-38,991
Result before income tax		-33,139	47,431
Income tax expense/income	25	6,126	-8.004
Result for the year		-27,013	39,427
Attributable to:			
Owners of the Company		-24,460	40,764
Non-controlling interests		-2,553	-1,337

CONSOLIDATED STATEMENT OF PROFIT OR LOSS	31/12/2023	31/12/2022
AND OTHER COMPREHENSIVE INCOME		
Result for the year	-27,013	39,427
Exchange differences on translating foreign operations	-1,442	2,371
Other	0	0
Items that are or may be reclassified subsequently to profit or loss	-1,442	2,371
Total Comprehensive income for the year	-28,455	41,798
Attributable to:		
Owners of the Company	-25,902	43,135
Non-controlling interests	-2,553	-1,337

C. CONSOLIDATED STATEMENT OF CHANGES IN EQUITY

CONSOLIDATED STATEMENT OF CHANGES IN EQUITY	Note	Attributable to the owners of the Company			Non-controlling interests	TOTAL EQUITY	
		Share capital + share premium	Cumulative translation reserve	Retained earnings			
Balance at 1 January 2022		495,970	13,155	531,321	2,107	1,042,553	
Currency Translation Adjustment (CTA)			2,371			2,371	
Profit/(loss) for the year				40,764	-1,337	39,427	
Dividend distribution							
Change in non-controlling interests							
Change in the consolidation scope				-481	1,132	651	
Other				-6	7	1	
Balance at 31 December 2022		495,970	15,526	571,598	1,909	1,085,003	
Currency Translation Adjustment (CTA)	13		-1,442		-110	-1,552	
Profit/(loss) for the year	13			-24,460	-2,553	-27,013	
Dividend distribution						0	
Change in non-controlling interests	12.2					0	
Change in the consolidation scope	13				-121	-121	
Other				-5	-14	-19	
Balance at 31 December 2023		495,970	14,084	547,133	-889	1,056,298	

D. CONSOLIDATED CASH FLOW STATEMENT

CONSOLIDATED CASH FLOW STATEMENT FOR 2022 AND 2021	Note	31/12/2023	31/12/2022
Operating Activities			
Profit / (Loss) before income tax		-33,139	47,431
Adjustments for:			
Change in fair value of investment property	6	33,462	-48,947
Depreciation, amortization and impairment charges		22	58
Result on disposal investment property	22	12,980	-23,934
Net interest charge	24	-18,043	-116
Movements in working capital:			
- Change in prop. dev. inventories		42,947	-8,702
- Change in trade & other receivables		-22,269	-6,144
- Change in trade & other payables		27,407	1,992
Movement in other non-current liabilities	18	1,142	-4,996
•Other non-cash items		-196	308
Income tax paid		-724	-48,074
Interest paid	24	-18,278	-16,604
Net cash from / (used in) operating activities		25,611	-107,728
Investing Activities			
Interest received	24	3,414	4,438
Purchase/disposal of property, plant & equipment		1,120	-2,638
Purchase of investment property	6	-80,249	-81,797
Capitalized interest in investment property (paid)	6	-27,652	-14,097
Proceeds from disposal of investment property / assets held for sale	6	69,000	589,971
Net cash outflow on acquisition of subsidiaries			-157
Cash in-/outflow on other non-current financial assets	28	-19,127	-157,987
Net cash flow used from / (used in) in investing activities		-53,494	337,733
Financing Activities			
Proceeds from borrowings	14	218.326	111.326
Repayment of borrowings	14	-83,499	-393,364
Net cash inflow from / (used in) financing activities		134,826	-282,038
Net increase/ (decrease) in cash and cash equivalents		106,943	-52,033
Cook and each equivalents at 1 January of the year		10.402	72.024
Cash and cash equivalents at 1 January of the year		19,402 -16.627	72,024 -589
Other effects of exch Rate changes on EUR loans in non-EUR countries			
Cash and cash equivalents at 31 December of the year		109,719	19,402

(*) Interests directly capitalized in IP not included (2023: 27,652 KEUR; 2022: 14,097 KEUR, separately presented under investing activities)

E. SEGMENT INFORMATION

As the vast majority of the assets (and resulting income) of the Company is geographically located in Poland, and Management has a regional approach in decision making, Management does not receive information disaggregated at a lower level than Granbero Holdings as a whole. Hence no segment information has been included in this financial reporting.

1. SUMMARY OF SIGNIFICANT ACCOUNTING POLICIES

The principal accounting policies applied in the preparation of the IFRS consolidated financial statements, are set out below.

1.1. INTRODUCTION

We refer to the section "Business activities and profile" and Note 5 "Group structure" of these consolidated financial statements for more information on the business activities and the structure of the Company and its position within the Ghelamco business.

As per today, the Company's core business is the investment in commercial and residential properties. The Company's strategy is to keep commercial property in portfolio for rental purposes while residential properties are dedicated for sale. According to IAS 2, Property Development Inventories have to be measured at the lower of cost and net realizable value. Investment Properties (Under Construction) are carried at fair value.

As such, residential properties are presented as Property Development Inventories. Most of the commercial property is presented as Investment Property. We refer to the Notes 6 and 7 for more details on their presentation.

These financial statements are IFRS consolidated financial statements that include the resources and activities of Granbero Holdings Ltd and its legal subsidiaries that are part of the Ghelamco Investment Group at 31 December 2023.

A list of legal entities included in these IFRS consolidated financial statements and major changes in the organizational structure of the reporting entity are outlined in Notes 4 and 5.

1.2. BASIS OF PREPARATION AND GOING CONCERN PRINCIPLE

These consolidated financial statements include those of the Company and its subsidiaries. The consolidated financial statements were approved for publication by Management on 27 March 2024. The consolidated financial statements have been prepared in accordance with the requirements of International Financial Reporting Standards ("IFRS") as adopted by the European Union at 31 December 2023. The Company has adopted all new and revised standards and interpretations relevant which became applicable for the financial year starting 1 January 2023.

These financial statements have been prepared under the historical cost convention except for Investment Properties, assets classified as held for sale and derivative financial instruments that have been measured at fair value.

These consolidated financial statements are prepared under the going concern principle.

At 31 December 2023, current interest bearing loans and borrowings amount to 349,823 KEUR. The Group's cash position amounts to 109,719 KEUR which includes 57,037 KEUR (247,999 KPLN) of restricted cash which relates to proceeds from bond issuances during Q4 2023, held on escrow account, which was used to repay bonds maturing on 15 January 2024.

Prudent liquidity risk management implies maintaining sufficient cash, the availability

of funding through an adequate amount of committed credit facilities and the ability to meet the Group's liquidity needs. The Group's liquidity position is monitored by management, based on 12 months rolling forecasts. Due to the dynamic nature of the underlying business activities and the current economic environment, the Group actively evaluates a wide range of measures to ensure that adequate resources are available to finance the Group's cash needs. In addition to the PPZ2 series bonds issued on 7 February 2024 with a nominal value of PLN 125 million, management is planning further bond issues to refinance its existing bond debt and is also expecting the repayment of several loans from project companies (subsidiaries of Granbero Holding Ltd) with cash proceeds resulting from the planned sale of real estate assets owned by these project companies. Any surplus cash from the sale of these projects will also be partially used to finance the repayment of the bonds. Furthermore, management remains confident that part of its existing bank financing can be refinanced or prolonged in accordance with the framework agreed with its lenders (e.g. swap from development to investment loan). In February 2024 the Group was able to extend its existing senior loan for The Unit project for an additional period of 1.5 years with the possibility of extension for another 1.5 years after meeting the conditions regarding the LTV ratio and debt service.

In the financial year ending 31 December 2023 and during the first quarter of 2024, entities from the Granbero Group purchased shares of Ghelamco Invest NV, a related entity outside the Granbero Group. Moreover, in February 2024, an external unrelated investor, Signal Alpha R1 Holdco S.à R.L., in exchange for a financial contribution of 50 MEUR, acquired 35% of shares in Brussels & Regional NV belonging to the Granbero Group, which holds 100% of shares in Apollo Invest Sp. z o.o.. Due to the complexity of the transactions made, as well as the need to assess the market terms of the above transactions, the management made significant judgments and estimates to assess the compliance of the above transactions with the bond issue terms. For this purpose, management engaged external law firms and an external valuation specialist. Based on opinions of external law firms, and analysis by external advisors, the management assessed that the above-mentioned transactions did not violate the bond issue terms.

As at 31 December 2023 and as at the date of preparation of the financial statements, taking into account the above, management believes that the plans described above are realistic and feasible. Together with the events that have already occurred (see note 29), management is of the opinion that there is no risk of default to the settlement of current interest-bearing loans and borrowings and that there were no events or circumstances that could indicate significant uncertainty that could cast serious doubt on the Group's ability to continue as a going concern in the foreseeable future.

1.3. STANDARDS AND INTERPRETATIONS THAT BECAME APPLICABLE IN 2023

Standards and Interpretations that the Company anticipatively applied in 2022 and 2023:

• None

Standards and Interpretations that became effective in 2023:

- IFRS 17 Insurance Contracts; including Amendments to IFRS 17
- Amendments to IFRS 17 Insurance contracts: Initial Application of IFRS 17 and IFRS
 9 Comparative Information
- · Amendments to IAS 1 Presentation of Financial Statements and IFRS Practice

Statement 2: Disclosure of Accounting Policies

- Amendments to IAS 8 Accounting policies, Changes in Accounting Estimates and Errors: Definition of Accounting Estimates
- Amendments to IAS 12 Income Taxes: Deferred Tax related to Assets and Liabilities arising from a Single Transaction
- Amendment to IAS 12 Income Taxes: International Tax Reform Pillar Two model rules

The first time adoption of the aforementioned standards and interpretations did not have a significant impact on the financial statements as of 31 December 2023.

Standards and Interpretations which became effective in 2023 but which are not relevant to the Company:

• None

1.4. STANDARDS AND INTERPRETATIONS ISSUED BUT NOT YET EFFECTIVE

Standards and Interpretations issued at the date of these IFRS consolidated financial statements, which were authorized for issue but not yet mandatory and have not been early adopted by the Company:

- Amendments to IFRS 16 Leases: Lease Liability in a Sale and Leaseback (applicable for annual periods beginning on or after 1 January 2024)
- Amendments to IAS 1 Presentation of Financial Statements: Non-current liabilities with Covenants (applicable for annual periods beginning on or after 1 January 2024).
- Amendments to IAS 7 Statement of Cash Flows and IFRS 7 Financial Instruments: Disclosures – Supplier finance Arrangements (applicable for annual periods beginning on or after 1 January 2024).
- Amendments to IAS 21 The Effect of Changes in Foreign Exchange Rates (applicable for annual periods beginning on or after 1 January 2025).

At this stage, the Company does not expect the first adoption of these Standards and Interpretations to have a material financial impact on the financial statements at the moment of initial application.

The Company is currently assessing the possible impact, if any, of standards to be applied as from 2024.

1.5. PRINCIPLES OF CONSOLIDATION

1.5.1. CONSOLIDATION SCOPE

The entities included in the consolidation scope are those that are under control of the Company (see Notes 4 and 5). The financial statements of subsidiaries are included in the consolidated financial statements from the date on which control commences until the date on which control ceases. Control is achieved when the Company:

- · has power over the investee; and
- is exposed or has rights to variable returns from its involvement with the investee; and
- has the ability to use its power to affect its returns.

The Company re-assesses whether or not it controls an investee if fact and circumstances indicate that there are changes to one or more of the three elements of control listed above.

The transactions, balances and unrealized gains and losses between these legal entities are deemed intra-group transactions and are eliminated in full.

The transactions with other entities owned directly or indirectly by the ultimate share-holders of the Ghelamco Consortium are deemed transactions with related parties and are not eliminated, but are presented as balances and transactions with related parties in Note 28.

Investments in joint-ventures are included in the consolidated financial statements in accordance with the equity method. Unrealised gains arising from transactions with equity-accounted investees are eliminated against the investment to the extent of the Group's interest in the investee. Unrealised losses are eliminated in the same way as unrealised gains, but only to the extent that there is no evidence of impairment.

1.5.2. ACQUISITION OF SUBSIDIARIES

Although the Company obtained control over several subsidiaries over the past years, these transactions are not considered business combinations as defined under IFRS 3 "Business Combinations". In these transactions, the Company primarily acquired land and therefore these transactions are to be considered as a purchase of selective assets and liabilities and not as a purchase of a "business". The purchase consideration has been allocated to each of the assets and liabilities acquired based on their relative fair values.

In December 2023, Ghelamco Poland Holding Sp.z.o.o. acquired a minimum stake of 4.77% in a related party, Ghelamco Invest NV, for an amount of 17.4 MEUR. The management has opted to invest in Ghelamco Invest NV, as the company is exploring new techniques such as datacenters resulting in building up expertise that can be shared with her Polish operations. The Polish operations of the group will be able to take a headstart in applying these techniques in their territory.

During the course of 2022 and 2023, there were no acquisitions of subsidiaries that qualified as an acquisition of a business as defined in IFRS 3 "Business Combinations".

1.5.3. SALE OF SUBSIDIARIES

As was the case in the past, the 2023 and 2022 business of the Company consists of developing commercial and residential real estate projects. Commercial properties are held for rental and/or capital appreciation. Residential properties are held for sale in the ordinary course of business.

General rule:

- sale of commercial projects subsidiaries (in which real estate is developed and valued as IP(UC)) is presented in the Income Statement as a disposal of IP and not as a disposal of a subsidiary;
- sale of residential projects subsidiaries (in which real estate is developed and valued as property development inventories) is presented in the Statement of profit or loss on a gross basis (i.e. revenue from the sale of inventories and cost of sales) and not as a disposal of a subsidiary. Still, a sale of residential projects is generally structured as a sale of assets.

Comments 2023

No SPVs were sold in 2023.

Comments 2022

No SPVs were sold in 2022.

1.5.4. INCREASE IN OWNERSHIP INTERESTS IN SUBSIDIARIES

Changes in the Group's interest in a subsidiary that do not result in a loss of control are accounted for as equity transactions.

1.5.5. FOREIGN CURRENCY TRANSLATION

The individual financial statements of each group entity are presented in the currency of the primary economic environment in which the entity operates (its functional currency).

Foreign currency transactions

Foreign currency transactions are recognized initially at the exchange rate prevailing at the transactions' date. Subsequently, at closing, monetary assets and liabilities not measured at fair value, denominated in foreign currencies are translated at the balance sheet currency rate. Gains and losses resulting from the settlement of foreign currency transactions and from the translation of monetary assets and liabilities denominated in foreign currencies are included in the income statement as a financial result.

Foreign entities

For the purpose of the IFRS consolidated financial statements, the results and financial position of each entity are translated in Euro, which is the functional currency of the Company and the presentation currency for the IFRS consolidated financial statements. In consolidation, the assets and liabilities of the group companies using a different functional currency than the Euro are translated in Euro using exchange rates prevailing on the balance sheet date. Income and expense items are translated at the average exchange rates for the period. Exchange differences arising, if any, are classified in equity, within the "Cumulative translation reserve". Such translation differences are recognized as income or as expenses in the period in which the entity is sold, disposed of or liquidated.

The principal exchange rates versus EUR that have been used are as follows:

		2023		2022
	Closing rate at	Average rate	Closing rate at	Average rate
	31 December	for 12 months	31 December	for 12 months
Polish Zloty (PLN)	4.3480	4.5437	4.6899	4.6876
United States Dollar (USD)	1.0956	1.0813	1.0666	1.0530

1.6. PROPERTY, PLANT AND EQUIPMENT

Property, plant and equipment are carried at acquisition cost less any accumulated depreciation and less any accumulated impairment loss.

Cost includes the fair value of the consideration given to acquire the asset and any directly attributable cost of bringing the asset to working condition for its intended use (taxes included).

The depreciable amount is allocated on a systematic basis over the useful life of the asset, using the straight-line method on a pro rata temporis basis. The depreciable amount is the acquisition cost.

The applicable useful lives are:

Property, plant and equipment:

Buildings: 20 to 40 years
PV solar plants: 25 to 30 years
Vehicles: 5 years
Equipment: 5 to 10 years

1.7. LEASES

At inception of a contract, the Company assesses whether a contract is, or contains, a lease. A contract is, or contains, a lease if the contract conveys the right to control the use of an identified asset for a period of time in exchange for consideration. To assess whether a contract conveys the right to control the use of an identified asset, the Company uses the definition of a lease in IFRS 16.

The Company recognizes a right-of-use asset and a lease liability at the lease commencement date. All right-of-use assets complying with the definition of Investment property will be presented as Investment property and are subsequently recognized at fair value.

The other right-of-use assets will be presented in the most appropriate caption, taking into account the nature of the assets on which the right-of-use has been granted. These other right-of-use assets are initially measured at cost, which comprises the initial amount of the lease liability adjusted for any lease payments made at or before the commencement date, plus any initial direct costs incurred and an estimate of costs to dismantle and remove the underlying asset or to restore the underlying asset or the site on which it is located, less any lease incentives received. These other right-of-use assets are subsequently depreciated using the straight-line method from the commencement date to the end of the lease term, unless the lease transfers ownership of the underlying

asset to the Company by the end of the lease term or the cost of the right-of-use asset reflects that the Company will exercise a purchase option. In that case the right-of-use asset will be depreciated over the useful life of the underlying asset, which is determined on the same basis as those of property, plant and equipment. In addition, the right-of-use asset is periodically reduced by impairment losses, if any, and adjusted for certain remeasurements of the lease lability.

The lease liability is initially measured as the present value of the lease payments that are not paid at the commencement date, discounted using the interest rate implicit in the lease or, if that rate cannot be readily determined, the Group's incremental borrowing rate. Generally, the Company uses its incremental borrowing rate as the discount rate.

The incremental borrowing rate is determined as the rate that the individual lessee would have to pay to borrow the funds necessary to obtain an asset of similar value to the right-of-use asset in a similar economic environment with similar terms, security and conditions.

To determine the incremental borrowing rate, the Group:

- to the extent possible, uses recent third-party financing received by the Group as a starting point, adjusted to reflect changes in financing conditions since the third party financing was received, and
- makes adjustments specific to the lease, e.g. considering term, country, currency and applicable securities.

To the extent applicable, payments associated with short-term leases of equipment and vehicles and leases of low-value assets are (still) recognised on a straight-line basis as an expense in profit or loss, in accordance with the provisions of IAS 17 "Leases". Short-term leases are leases with a lease term of 12 months or less. Low-value assets comprise IT equipment and small items of office furniture. The Group leases IT equipment with contract terms of one to three years. The Group recognises the lease payments associated with these leases as an expense on a straight-line basis over the lease term.

1.8. IMPAIRMENT OF ASSETS

At each balance sheet date, the Company reviews the carrying amounts of its assets to determine whether there is any indication that those assets have suffered an impairment loss. If any such indication exists, the recoverable amount of the asset is estimated in order to determine the extent of the impairment loss (if any). Where it is not possible to estimate the recoverable amount of an individual asset, the Company estimates the recoverable amount of the unit to which the asset belongs.

An impairment loss is recognized for the amount by which the asset's carrying amount exceeds its recoverable amount. The recoverable amount is the higher of an asset's fair value less costs to sell and value in use.

1.9. INVESTMENT PROPERTY

Investment Property is defined as property (land or a building – or part of a building – or both) held by the owner to earn rentals, realize capital appreciation or both, rather than for: (a) use in the production or supply of goods or services or for administrative purposes; or (b) sale in the ordinary course of business.

Investment Property, principally comprising land and commercial buildings ("commercial property"), is held for capital appreciation or for the long-term rental yields and is not occupied by the Company.

Investment Property (Under Construction (UC)) is initially measured at cost and subsequently at fair value with any change therein recognized in profit or loss. Fair value is determined by independent, external or property valuers, having appropriate recognized professional qualifications and recent experience in the location and category of the property being valued, or by the management. In the former case, renowned external appraisers carry out an external inspection of the property and they are provided with the necessary supporting documentation (regarding property title over the involved property, copies of (building) permits, architectural plans, renderings, copies of (preliminary) lease contracts), based on which they prepare their resp. valuation reports. The subsequent reclassification of investment property is based on an actual change in use rather than on changes in an entity's intentions. Where management has the intention to dispose of the property, it continues to be classified as investment property until the time of disposal unless it is classified as held-for-sale.

Gains or losses as a result of changes in the fair value are included in the Income Statement of the year in which they occur. Gains and losses as a result of an Investment Property disposal are considered into the Income Statement of the year in which the disposal occurs (in other operating income or other operating expenses).

The Company distinguishes four different stages for Investment Property:

- A. Land without pre-permit approval;
- B. Land with a pre-permit approval;
- C. Land with a building permit and/or construction ongoing;
- D. Land with a completed building.

The above stages can again be divided in 2 main categories:

1.9.1. INVESTMENT PROPERTIES UNDER CONSTRUCTION (A), (B), (C)

The fair value of the land is determined based on the following methods:

- 1. Based on comparative method;
- 2. Based on realizable sqm;
- 3. Based on residual method.

Fair value of IP (UC) is determined as follows:

- Projects under (A): fair value of the land plus cost of in process development
- Projects under (B): fair value of the land, to the extent the valuation expert has considered the value of the master plan and/or building permit OR fair value of the land plus cost of in process development, to the extent the valuation expert has not yet considered the value of the master plan and/or building permit
- Projects under (C): fair value of the (permitted) land plus construction part at cost plus capitalized borrowing costs, if the below building permit and lease conditions

are not (yet) fulfilled

 Projects under (C): fair value of the (permitted) land plus fair value of the construction part, if the below building permit and lease conditions are fulfilled

By consequence, fair value adjustments have been recognized as follows:

- Projects under (A): fair value of the land minus the gross land cost (including purchase price of the land, costs on the purchase, capitalized financial costs);
- Projects under (B): fair value of the land minus gross land cost;
- Projects under (C): fair value of the land minus gross land cost, plus fair value of the construction part minus cost of the construction part, to the extent the below conditions are met.

In assessing the fair value, the Company considers whether both following conditions have been met:

- · Building permit on the property has been obtained and
- Binding lease agreements have been signed for over 40% of the net leasable area of the property.

In case the above mentioned conditions are not fulfilled, the fair value of the IPUC (part not included in land) is deemed to be the cost of the in-process development.

In case the conditions are fulfilled, the fair value of IPUC (both land and construction part) will be determined by an independent appraiser report, based on RICS Valuation Standards.

1.9.2 COMPLETED INVESTMENT PROPERTIES (D)

Investment Properties are considered completed as from the moment the project received its exploitation permit.

Completed Investment Properties are valued by internationally qualified appraisers as of the end of the period, based on market values in accordance with the RICS Valuation Standards or based on management's valuation assessment.

They are recognized at fair value reflecting the market conditions at the balance sheet date. Market values of the project are calculated based on the Yield method or Discounted Cash Flow method, depending on the type of project, its status and the location.

Fair value of IP is determined as follows

• Projects under (D): fair value of the completed project

By consequence, fair value adjustments have been recognized as follows:

 Projects under (D): fair value of the completed project minus gross land cost, minus cost of the construction part (capitalized interest expenses included)

In the case of a contingent consideration payable for a property acquired, the asset is recognized initially at cost, determined based on the fair value of the total consideration paid or payable. The fair value of the contingent consideration is determined based on management's best estimate and recognized as a financial liability. Subsequent changes in the fair value of the liability are recorded via the income statement (and are not part of the asset value).

As stated above and to the extent applicable, borrowing costs are included in the construction cost. Borrowing expenses are being capitalized until delivery of the project.

1.10. (NON-) CURRENT ASSETS HELD FOR SALE AND DISCONTINUED OPERATIONS

A (non-)current asset or disposal group is classified as held for sale if its carrying amount will be recovered principally through a sale transaction rather than through continuing use. This condition is regarded as met only when the sale is highly probable and the asset (or disposal group) is available for immediate sale in its present condition. A discontinued operation is a component of an entity, which the entity has disposed of, or which is classified as held for sale, which represents a separate major line of business or geographical area of operations and which can be distinguished operationally and for financial reporting purposes.

For a sale to be highly probable, the entity should be committed to a plan to sell the asset (or disposal group), to an active program to locate a buyer or to complete a plan which was already initiated. In addition, the asset (or disposal group) should be actively marketed at a price which is reasonable in relation to its current fair value, and the sale should be expected to be completed within one year from the date of classification.

Assets classified as held for sale are measured at the lower of their carrying amount and fair value less costs necessary to make the sale. Any excess of the carrying amount over the fair value less costs to sell is included as an impairment loss. Depreciation of such assets is discontinued as from their classification as held for sale. Comparative balance sheet information for prior periods is not restated to reflect the new classification in the balance sheet.

1.11. PROPERTY DEVELOPMENT INVENTORY

Land and premises acquired and held for future development as well as in-process development projects (other than Investment Properties) are classified as inventories. Property Development Inventories mainly comprise residential properties.

Inventories are measured at the lower of cost and net realizable value at the balance sheet date.

The cost of in-process development projects comprises architectural design, engineering studies, geodesic studies, raw materials, other production materials, direct labour, and other direct and external borrowing costs directly attributable to the acquisition or construction of the qualifying inventories.

External borrowing costs directly related to the acquisition, construction or production of a qualifying asset are capitalized. A qualifying asset is an asset that takes a substantial period of time to get ready for its intended use or sale. Capitalization commences when expenditures and borrowings are being incurred for the asset, and ceases when all the activities that are necessary to prepare the asset for its intended use are complete or a sale in its current condition is possible. The capitalization criteria are usually met as from the date of acquisition of land for building purposes, as activities related to development are usually being undertaken by the Company as from that date.

Net realizable value is the estimated selling price in the ordinary course of business less the estimated costs of completion and the estimated costs necessary to make the sale. A write-down is necessary when the net realizable value at balance sheet date is lower than the carrying value. The Company performs regular reviews of the net realizable value of its Property Development Inventory, based on feasibility studies, recent

transaction data and other available information.

The most recent review indicated that the overall net realizable value of the Property Development Inventory of the Company exceeded its carrying amount measured on a historical cost basis (Note 7). For that, no write-downs have been recognized in the 2023 IFRS consolidated financial statements. The same goes for 2022.

Perpetual usufruct and operating lease contracts of land:

The Company holds land in Poland under the right of perpetual usufruct. The right of perpetual usufruct is in substance a long-term land lease that grants the lessee the right to use and administer land owned by the state or local authorities under the terms and conditions of a contract usually concluded for 99 years. The holder of such right is obliged to pay an annual fee during the term of the perpetual usufruct estimated by the state or local authority.

The perpetual usufructs held by the Company are recognized in accordance with IFRS 16 "Leases". In this respect, further reference is made to note 16.

1.12. TRADE AND OTHER RECEIVABLES

Trade and other receivables are recognized initially at fair value and subsequently measured at amortized cost using the effective interest method, less provision for impairment.

The Company recognises loss allowances for Expected Credit Losses ("ECLs") mainly on financial assets measured at amortised cost and contract assets.

ECLs are a probability-weighted estimate of credit losses. Credit losses are measured as the present value of all cash shortfalls (i.e. the difference between the cash flows due to the Company in accordance with the contract and the cash flows that the Company expects to receive). ECLs are discounted at the effective interest rate of the financial asset.

As the Company has opted for the simplified approach, loss allowances for trade receivables and contract assets are always measured at an amount equal to lifetime ECLs. Lifetime ECLs are the ECLs that result from all possible default events over the expected life of a financial instrument.

In determining the amount of credit losses the Company has considered both quantitative and qualitative information and prepared an analysis, based on the Company's historical experience and macro-economic information including forward-looking information.

The amount of the allowance is the difference between the asset's carrying amount and the present value of estimated future cash flow, discounted at the original effective interest rate. The asset's carrying amount is reduced through the use of an allowance account, and the amount of the loss is recognized in the Income Statement. When a trade receivable is uncollectible, it is written off against the allowance account for trade receivables. Subsequent recoveries of amounts previously written down are credited in the Income Statement.

1.13. FINANCIAL ASSETS

The Company classifies its financial assets in the following categories: measured at amortised cost, Fair Value through Other Comprehensive Income ('FVOCI') and Fair Value Through Profit and Loss ('FVTPL'). The classification is generally based on the business model in which a financial asset is managed and its contractual cash flow characteristics. Financial assets are not reclassified subsequent to their initial recognition unless the Company changes its business model for managing financial assets, in which case all affected financial assets are reclassified on the first day of the first reporting period following the change of the business model.

Trade and other receivables are non-derivative financial assets with fixed or determinable payments that are not quoted in an active market. They are initially recognized at fair value and subsequently measured at amortized cost using the effective interest method.

The investments in equity instruments that do not have a quoted market price in an active market are required to be measured at fair value. The Company determines that cost is an appropriate estimate of fair value (this valuation principle applies mainly to the investments in entities under the control of the ultimate beneficial owners of the Company, not included in the consolidation scope of these financial statements).

Derivative financial instruments are measured at fair value with changes recognized in profit or loss.

For an overview of financial assets (and liabilities) by category in accordance with IFRS 9, reference is made to note 15 below.

1.14. RESTRICTED CASH / CASH AND CASH EQUIVALENTS

Restricted cash, cash and cash equivalents include cash in hand, demand deposits with banks, other short-term highly liquid investments with original maturities of three months or less.

1.15. SHARE CAPITAL

Ordinary shares are classified as equity under the caption "share capital". When share capital recognized as equity is (re)purchased, the amount of the consideration paid, including directly attributable costs and taxes, it is recognized as a change in equity.

Dividends are recognized as a liability only in the period in which they are approved by the Company's shareholders.

1.16. CURRENT AND DEFERRED INCOME TAXES

Income tax on the profit or loss for the year comprises current and deferred income tax.

Income tax is recognized in the income statement, except to the extent that it relates to items recognized directly in equity, in which case it is recognized in equity. Current tax is the expected tax payable on the taxable income for the year and any adjustment to tax payable in respect of previous years. It is calculated using tax rates enacted or substantively enacted at the balance sheet date.

Deferred tax is recognized, using the liability method, for all temporary differences arising between the tax bases of assets and liabilities and their carrying values. Deferred tax is recognized on all temporary differences.

The recognition of deferred tax liabilities on fair value adjustments is based on the assumption that the land and buildings held by the Company will be realized through asset deals. Sales through asset deals mainly apply to the residential projects held by the Company (which are classified as inventory; which is not subject to fair value accounting).

As it is expected that the value of commercial projects will in first instance be realized through use (and not through sale), the recognition of deferred tax liabilities on fair value adjustments is also applied here. Still, the potential capital gain (in the case a commercial project would be sold through a share deal) might be exempted from income tax in some jurisdictions if certain conditions are met. Although the Company is confident that in the case of a share deal these conditions will be complied with, deferred tax liabilities have consistently been recognized, without taking into account those potential tax exemptions.

Currently or substantially enacted tax rates are used to determine deferred income tax. Under this method, the Company is also required to make a provision for deferred income tax on the difference between the fair values of the net assets acquired and their tax base as a result of a business combination, recognized against goodwill.

No deferred taxes are accounted for temporary differences arising from the initial recognition of assets or liabilities in a transaction that is not a business combination and that at the time of the transaction affects neither accounting nor taxable profit, temporary differences relating to the investments in subsidiaries, associates and joint arrangements to the extent that they will probably not reverse in the foreseeable future, and taxable temporary differences arising on the initial recognition of goodwill.

A deferred tax asset is recognized only to the extent that it is probable that future taxable profits will be available against which the asset can be utilized. A deferred tax asset is reduced to the extent that it is no longer probable that the related tax benefit will be realized (Note 17).

1.17. TRADE AND OTHER PAYABLES

Trade and other payables are measured at amortized cost. As the impact of discounting is immaterial, trade and other payables are measured at the nominal value.

1.18. BORROWINGS

Borrowings are recognized initially at fair value, net of transaction costs incurred. Borrowings are subsequently stated at amortized cost; any difference between the proceeds (net of transaction costs) and the redemption value is recognized in the Income Statement over the period of the borrowings using the effective interest method.

Borrowings are classified as current liabilities unless the Company has a contractual right (provided all covenants are fulfilled) to defer settlement of the liability for at least 12 months after the balance sheet date.

1.19. REVENUE RECOGNITION AND RESULT ON DISPOSAL

Revenue mainly includes sales of property development inventory and rental income.

Sale of Property Development Inventory

Revenue is recognised as control is passed to the customer, either over time or at a point in time.

Revenue is recognised in the income statement (on the line-item Revenue) based on the transaction price in the contract, which is the amount to which the Company expects to be entitled in exchange for the transfer of the property.

In accordance with IFRS 15, the company assesses on a case-by-case basis:

- Whether the agreement, the contract or the transaction falls within the scope of IFRS 15, including by taking into account the probability of the entity recovering the consideration to which it is entitled;
- Whether, under a contract, the sale of the land, the development and the commercialisation represent distinct performance obligations;
- Whether, for each obligation, the revenue is subject to a gradual transfer of control, particularly for projects which satisfy the third criterion defined by IFRS 15.36 ("Performance creating a specific asset and giving rise to an enforceable right to payment for performance completed to date"), and must be recognised gradually.

In accordance with local laws and legislation, revenue from off-plan apartment sales is deferred (i.e. deferred income) till the recognition at delivery; i.e. revenue recognized at a point in time.

To the extent a contract contains elements of variable or contingent consideration, the Company will estimate the amount of variable consideration to which it will be entitled under the contract. A variable consideration is only included in the transaction price and will only be recognised to the extent it is highly probable that its inclusion will not result in significant revenue reversal in the future, when the underlying uncertainty has been resolved.

The property disposals might be structured as a sale of shares in a legal entity that holds the property. The sales of real estate projects structured as a sale of shares are presented in these financial statements in accordance with the substance and economic reality of the transactions and not merely with their legal form. Thus, the amount of inventories recognized as an expense during the period referred to as "Cost of Property Development Inventories sold" comprises costs directly related to the property development projects sold during the year. The revenue from sales of properties reflects the consideration transferred of the properties sold.

Rental income

Rental income from Investment Properties leased is recognized on a straight-line basis over the lease term. Lease incentives granted are recognized as an integral part of the total rental income (i.e. are spread over the lease term).

The Company did not enter into any financial lease agreements with tenants; all lease contracts qualify as operating leases.

Sale of Investment Property

Other operating income from the sale of investment property is recognized when the buyer obtains control over the property, for an amount to which the Company expects to be entitled in exchange for the transfer of the property.

The property disposals are often structured as a sale of shares in a legal entity that holds the property. The sales of real estate projects structured as a sale of shares are presented in these financial statements in accordance with the substance and economic reality of the transactions and not merely their legal form. The gain realized on a sold investment property is shown on a net basis as result on disposal of Investment Property under "Other operating income" in the income statement.

When an Investment Property project is disposed, the result on disposal is determined based on the difference between the sales value per date of disposal and the carrying/fair value per books at year-end of the previous accounting year.

When an Investment Property project is disposed in the second half of the year, the result on disposal is determined based on the difference between the sales value per date of disposal and the carrying/fair value per books at 30 June.

2. FINANCIAL RISK MANAGEMENT

2.1. FINANCIAL RISK FACTORS

Due to its activities, the Company is exposed to a variety of financial risks including interest rate risk, price risk, credit risk and liquidity risk. Financial risks relate to the following financial instruments: trade receivables and other, restricted cash, cash and cash equivalents, trade and other payables and borrowings. The Company may use derivative financial instruments on an ad hoc basis to hedge against the exposures arising from the individual transactions significant to the Company as a whole.

Financial risks are managed by the Group's Chief Financial Officer (CFO) and his team. The CFO identifies, evaluates and mitigates financial risks in accordance with the objectives set by the Chief Executive Officer.

2.1.1 FOREIGN EXCHANGE RISK

The Company operates internationally and enters into transactions in currencies (US Dollar, Polish Zloty) other than the Company's functional currency, being the Euro. The major part of the Company's financial assets and financial liabilities are however denominated in Euro.

The Company concludes main part of financing, engineering, architectural and construction contracts in Euro and in PLN. Leasing of the properties is Euro based and eventual later disposal of assets or shares is usually expressed or negotiated in Euro.

In the above respect, the Company has over the past years issued significant amounts of Polish bearer bonds (with an outstanding amount of 1,531 MPLN as of 31 December 2023). The Polish Zloty risk is by consequence mainly related to the mentioned PLN bond issues, some local contracts and the sale of residential projects.

The Company mitigates its currency risk exposure by matching incoming and outgoing flows per currency as much as possible.

As stated, main net foreign currency position which the Company holds at the reporting date relates to the Polish bearer bonds in PLN for a (net) amount of 1,493 MPLN. A 10% strengthening/weakening of the EUR against the PLN rate at 31 December 2023 would resp. have increased/decreased the EBT by approx. 34.7 MEUR. This analysis assumes that all other variables (e.g. interest rates) remain constant.

In addition, trade payables in PLN are outstanding for an amount of 289.4 MPLN. A 10% strengthening/weakening of the EUR against the PLN rate at 31 December 2023 would resp. have increased/decreased the equity by approx. 6.7 MEUR. This analysis assumes that all other variables (e.g. interest rates) remain constant.

Despite those closely monitored initiatives and as a consequence of its international activity, foreign exchange risks may still affect the Company's financials and results.

2.1.2. INTEREST RATE RISK

The Company actively uses external and related party borrowings to finance its property development projects. A property project's external financing is usually in the form of a bank loan denominated in Euro or PLN (see Note 14). Since Ghelamco Invest Sp. z o.o. is issuing

bearer bonds (of which 1,531 MPLN outstanding per balance sheet date), Polish projects can also be partly financed through the proceeds of these bonds.

Except for some ad-hoc interest hedging in the past, the Company did not enter into significant external interest rate hedging transactions to eliminate exposure arising from the long-term investment loans over the last 5 years. The Company's management closely monitors the short-term floating rate borrowings and medium term fixed interest rates.

The financing structure reflects major project development phases (acquisition of land, development and holding of the properties) as follows and usually structured within the involved project entity:

- Land acquisition loans (usually provided for a term of two years). The interest is payable at market floating rates (from 1 up to 6 months) increased by a margin.
- Construction loans provided until completion of construction and obtaining of the
 exploitation permit (usually for a term of about two years). The interest is payable
 at market floating rates (from 1 up to 6 months) increased by a margin. The land
 acquisition loan is at this stage integrated in the development loan.
- Once the property is completed, leased and meets all ongoing covenants, the development loan can be turned into an investment loan usually provided for a period of five years beginning from the signing of the investment loan agreement and repayable upon sale or refinancing of the property. The banks are usually willing to increase development loans up to an amount that reflects 60% to 70% of the property's market value, once all ongoing covenants are met. The interest is usually a mix of floating and fixed rates. In addition, the capital is reimbursed at a level between 4% and 7% per annum (on average), payable on a quarterly, half-yearly or yearly base together with the accrued interest.
- For the Polish projects: 1,531 MPLN proceeds from bond issues with a term of 3 to 4 years and bearing an interest of Wibor 6 months + 5.0% or Euribor 6 months + 5.0% and a fixed interest at 5.5%-6.1%; proceeds of which can be used over the resp. project development stages.

The Company actively uses intra-group borrowings provided by the Ghelamco Group Financing Vehicles acting as financial intermediaries (mainly Milovat and GH Financial Services Sp. z o.o. at 31 December 2023) to finance the property development projects in Poland. These related party (EUR) loans bear interest at market floating interest rates.

For sensitivity analysis, reference is made to disclosure 14 on interest-bearing loans and borrowings.

2.1.3. OPERATIONAL RISK (PRICE RISK IN FIRST INSTANCE)

Price risk

Raw materials, supplies, labour and other costs directly related to the construction projects constitute a major part of the property development assets capitalized in the accounts of the Company's project companies.

Although construction prices may substantially vary during each accounting year, the Company succeeds in reducing its operational risk by either entering into fixed price contracts or into open book contracts with related and unrelated companies.

Property projects are usually realized in cooperation with parties related to the Company (see Note 28.2).

Market research

Before starting an investment, the Company's management teams have performed their market research, comprising the following:

- status of the project's current zoning (and in the forthcoming case timing for necessary rezoning)
- attitude of the local government towards a particular project
- are comparable projects being launched (timing and location)
- type of potential buyers/tenants reasonable delivery date of the project
- projected sale/lease prices at the date of delivery
- · yield expectations at that time
- time frame to achieve 50%-60% leasing level

Permit risk

A detailed advance study of the existing master plan or zoning plans substantially reduces the risks on obtaining building permits. On this issue, it is the Ghelamco Group's policy to closely monitor new construction regulations or esthetical preferences of the city authorities. One should of course differentiate between the type of projects, their location and specific country principles.

Construction risk

Construction risks are monitored by Ghelamco Group in-house engineers. They define the construction cost as from the date of the feasibility study and take full responsibility for material discrepancies. Therefore, fine-tuning of budgets, choice of materials, construction techniques and construction prices is a constant process within Ghelamco Group. This avoids cost overruns and delivery delays.

The Company also maintains full control over the building site coordination of (sub) contractors through its team of site managers.

Engineering risk

The Company has to remain in control for the design, layout and structural or finishing elements of the building. Any change in engineering automatically leads to cost increases or decreases.

Financing risk

The Company relies since years on framework agreements with the majority of its banking partners. The parameters of the framework can vary due to economic circumstances, but the framework remains workable as a whole. Before starting up the construction works (or contracting with subcontractors), the Company expects to have received already a (non-) binding term sheet from its banking relations.

The Company has in addition been able to call upon alternative financing through the issue of bearer bonds (1,531 MPLN total outstanding as of 31 December 2023, see infra).

Commercial risk

Certain major projects require (internal) pre-lease levels, depending on different parameters, mostly triggered by the project's (large) scale, changed market circumstances or project type. Smaller projects are started up without pre-leases. This set-up immediately triggers the intense involvement of both the internal commercial departments and the external brokers. So far, the Company's track record shows a significant leasing level (of already 10% or more) before the end of construction works.

Investment market risk

Each developer or investment fund is influenced by the currently applicable yield expectations. Therefore, good project timing is essential. While securing the construction

financing, the Company also negotiates a binding transition from construction loan into investment loan. This allows us to keep the property in portfolio and to wait for attractive offers from investors.

2.1.4 CREDIT RISK

Credit risk is the risk of financial loss to the Company if a customer or counterparty to a financial instrument fails to meet its contractual obligations, and arises principally from the Company's receivable from customers.

The carrying amounts of financial assets and contract assets represent the maximum credit exposure.

Some limited credit risk may arise from credit exposures with respect to rental customers/ tenants (mostly reputable international companies) and outstanding balances with related parties. Outstanding non-current loans receivable, current loans receivable and interests receivable are mainly towards related parties, which are under control of the Ghelamco Consortium and/or the ultimate beneficial owners.

The credit risks on residential buyers are limited by the conditions in the notary deeds.

Trade receivables and contract assets:

The Company's exposure to credit risk is influenced mainly by individual characteristics of each customer. However, management also considers the factors that may influence the credit risk of its customer base, including the default risk associated with the industry and country in which customers operate.

The Company's entities are setting credit limits based on financial information (amongst others external ratings, if they are available, financial statements, credit agency information, industry information and in some cases bank references) and business knowledge, which are duly approved by management.

The Company limits its exposure to credit risk from trade receivables by establishing a maximum payment period of one to three months for its customers.

The Company assumes that the credit risk on a financial asset has increased significantly if it is more than 90 days past due.

The Company considers a financial asset to be in default when:

- The debtor is unlikely to pay its credit obligation to the Company in full, without recourse by the Company to actions such as realising security (if any is held); or
- The financial asset is more than 120 days past due.

Given the nature and specific characteristics of the Company's business, no concentrations of credit risks are to be mentioned. No significant allowances for non-payment were necessary in the current or previous year.

For further analysis, reference is made to note 9.

2.1.5 LIQUIDITY RISK

Prudent liquidity risk management implies maintaining sufficient cash, the availability of funding through an adequate amount of committed credit facilities and the ability to meet the Company's liquidity needs. Due to the dynamic nature of the underlying business activities, the Company actively uses external and related party funds to ensure that adequate resources are available to finance the Company's capital needs. The Company's liquidity position is monitored by management, based on 12 months rolling forecasts.

The maturity analysis for financial liabilities that shows the remaining contractual maturities is presented in Note 14.

We also refer to note 11 and note 14.1 where the available financing is described.

The Company continuously monitors a wide range of measures to manage its short term cashflow needs such as:

- New external financing
- Refinancing options of existing loans (reference is made to note 14 describing the existing framework with banks in this context) and bonds
- · Shareholders' contributions
- · Intragroup cash downstreaming
- · Accelerate sales process of assets
- Launch of new residential constructions projects depending on minimum pre-sale targets
- · Working capital management

Management is confident that it has sufficient options available to meet its short term financial obligations.

2.1.6 ECONOMIC RISK

The Company's projects are operated through subsidiaries located and operated in Poland, held through a Cypriot holding structure. As a result, the operation of these projects and the upstreaming of related revenues are subject to certain inherent risks to these countries which may include, but are not limited to unfavourable political, regulatory and tax conditions.

2.2. CAPITAL RISK AND BALANCE SHEET STRUCTURE MANAGEMENT

The Company's objectives when managing capital are to safeguard its ability to continue as a going concern and to support the strategic growth plans of the Company.

The management's focus is to a significant extent set on financial support of its expansion plans. In order to maintain or optimize the balance sheet structure, the Company may decide to issue bonds or similar financial instruments in the international financial markets. Company management closely monitors solvency, liquidity, return on invested capital and profitability levels during the year (at least at half-year and year-end) and at different stages of the life cycle of the projects.

In the same respect, the Ghelamco European Property Fund was put in place end 2016.

This legal entity enables the Investment Holding to transfer delivered projects which will be kept in portfolio for a longer period; and which for that purpose require different (long-term, 'loan to value', or even mezzanine (re-) financing).

3. CRITICAL ACCOUNTING ESTIMATES AND JUDGEMENTS

The preparation of the financial statements requires management to make judgements, estimates and assumptions that affect the application of policies and reported amounts of assets and liabilities, income and expenses.

The estimates and assumptions are based on historical experience and various other factors that are considered reasonable under the circumstances, the results of which form the basis of judgements about carrying values of assets and liabilities that are not readily apparent from other sources. Actual results may differ from these estimates.

The estimates and underlying assumptions are reviewed on an ongoing basis. Revisions to accounting estimates are recognized in the period in which the estimate is revised if the revision affects only that period, or in the period of revision and future periods if the revision affects future periods.

In addition to the estimates already explained in the accounting policies, the estimates and assumptions that might significantly affect the valuation of assets and liabilities are outlined below.

Write-down of inventory

The risk of impairment arises from uncertainties typical to the real estate development industry. The net realizable value is supported by feasibility studies based on the expected development scenario or recent sales transactions.

No write-downs to net realizable value have been recognized on inventory items in 2023 and 2022.

Income taxes

The Company operates within a thoroughly regulated environment. Deferred tax is determined based on each legal entity's tax position and is reviewed on each balance sheet date to take into account the impact of changes in the tax laws and the probability of recovery.

Basic Company Income Tax levels (excluding tax exemptions or other incentives):

- Poland: 19% (9% for companies whose income did not exceed 2 MEUR)
- Cyprus: 12.5%

The recognition of deferred tax assets is based on the estimated available future taxable profit against which deductible temporary differences and tax losses carried forward can be utilised. The available future taxable profit is derived from a business plan that includes different ongoing projects. We refer to note17.

Fair value estimation

The carrying value less impairment write down of trade receivables and payables are assumed to reflect their fair values.

The fair value of financial liabilities for disclosure purposes is estimated by discounting the future contractual cash flows at the current market interest rate that is available to

the Company for similar financial instruments.

In conformity with IFRS 9 and to the extent applicable, all derivatives are recognized at fair value in the balance sheet.

With respect to the determination of fair value of IP(UC), we refer to section 1.9 above and section 2.1.6.

Granbero Holdings Ltd. Subsidiaries and equity accounted investees included in these IFRS consolidated financial statements are as follows:

4. LIST OF SUBSIDIARIES

Entity description	Country	31/12/2023	31/12/2022	Remarks
		% voting rights	% voting rights	- Tomano
		7		
GRANBERO HOLDINGS Ltd.				
Apollo Invest Sp. z o.o	PL	100	100	
Prima Bud Sp. z o.o.	PL	70	70	
Ghelamco Invest Sp. z o.o	PL	100	100	
Ghelamco GP 1 Sp z o.o	PL	100	100	
Groen Konstancin I sp. z o.o. (former Ghelamco GP 1 Sp. z.o.o. Konstancin SKA)	PL	100	100	
Ghelamco Port Żeński sp. z o.o. (former Ghelamco GP 1 Sp. z.o.o. Pórt Zeranski SKA)	PL	100	100	
Tilia BIS Sp. z o.o (former Ghelamco GP 1 SP. z.o.o. Tilia SKA)	PL	100	100	
Innovation Bud Bis Sp. z o.o. (former Innovation SKA)	PL	100	100	
Sobieski Towers Sp. z o.o. (formerly Ghelamco GP 9 Sp. z.o.o. Sobieski Towers Sp.k.)	PL	100	100	
Ghelamco Market sp. z o. o. (former Ollay Sp. z.o.o. Market SKA)	PL	100	100	
Erato Sp. z.o.o. (former Ghelamco GP 1 Sp. z.o.o. Erato SKA)	PL	100	100	
Ghelamco Bliskie Piaseczno sp. z o. o. (former Oaken Sp.z.o.o. Pattina SKA)	PL	100	100	
Ghelamco Plac Grzybowski sp. z o.o. (former Ghelamco GP 1 Sp. z.o.o. Unique SKA)	PL	70	70	
Ghelamco PIB Brześce sp. z o. o. (former Octon Sp.z.o.o. PIB SKA)	PL	100	100	
Ghelamco Plac Vogla sp. z o.o. (former Ghelamco 1 Sp. z.o.o. Vogla SKA)	PL	100	100	
Ghelamco GP 5 Sp. z o.o. (former Fusion Invest Sp. z o.o)	PL	100	100	
Ghelamco GP 11 Sp. z.o.o. the HUB SKA (former Ghelamco GP 5 Sp. z.o.o. Sienna Towers SKA)	PL	100	100	
Ghelamco SBP sp. z o.o. (former Ghelamco GP 4 Sp. z.o.o. SBP SKA)	PL	100	100	
Ghelamco Foksal sp. z o.o. (former Ghelamco GP 5 Sp. z.o.o. Foksal SKA)	PL	100	100	
Ghelamco GP 3 Sp. z o.o. (former Belle Invest Sp. z o.o.)	PL	100	100	
Ghelamco Poland Holding Sp. z o.o (former Ghelamco GP 7 Sp. z o.o.)	PL	100	100	
Ghelamco Postępu sp. z o.o. (former Ghelamco GP 7 Sp. z.o.o. Postępu SKA)	PL	100	100	
Ghelamco GP 2 Sp z o.o	PL	100	100	
Ghelamco GP 4 Sp. z o.o. (former Betula Invest Sp. z o.o)	PL	100	100	
Ghelamco GP 6 Sp. z o.o. (former Opportunity Invest Sp. z o.o)	PL	100	100	
Ghelamco HQ sp. z o.o. (former Ghelamco GP 6 Sp. z.o.o. HQ SKA)	PL	100	100	
Ghelamco The Bridge sp. z o.o.(former Ghelamco GP 9 Sp. z.o.o. Isola SKA)	PL	100	100	
Ghelamco Wronia sp. z o.o. (former Ghelamco GP 2 Sp. z.o.o. Sigma SKA)	PL	100	100	***************************************
Ghelamco Garden Station Sp.z o.o.	PL	99	99	
Creditero Holdings Ltd.	CY	100	100	
Ghelamco Gdanska PI Sp. z o.o.	PL	100	100	
Ghelamco GP 10 SP. Z o.o. (former Chopin Project sp. z o.o.)	PL	100	100	
Ghelamco Craft sp. z o.o. (former Ghelamco GP 2 Sp. z.o.o. Synergy SKA)	PL	100	100	
Ghelamco NCŁ sp. z o.o. (former Ghelamco GP 10 Sp. z.o.o. Azira SKA)	PL	100	100	
Esperola Ltd	CY	100	100	
Milovat Ltd	CY	100	100	
P22 Lódz Sp. z.o.o.	PL	0	50	4.2
Ghelamco Towarowa sp. z o.o. (former Ghelamco GP 1 Sp. z.o.o. Azalia SKA)	PL	70	70	4.2
Estima Sp. z.o.o.	PL	70	70	
GH Financial Services Poland sp.z o.o (former Laboka Poland Sp. z.o.o.)	PL	100	100	
Kemberton Sp. z.o.o.	PL PL	100	100	
Abisal Sp. z o.o.	PL		***************************************	
Ghelamco Arifa Sp. z o.o.	PL PL	51	51 100	
Pianissima Sp. z 0.0.	PL PL	100	7	
Qanta Sp. z 0.0.		70	70	
Ghelamco GP 9 Sp. z o.o.	PL	100	100	
	PL	100		
Ghelamco PL 17 Sp. z o.o. Nowa Marina Gdynia Sp. z o.o.	PL	100	100	
Nowa Marina Goynia Sp. z o.o. Ghelamco Invest NV	PL	80	80	
Unicialitico invest IVV	BE	5	0	4.4

Real estate acquisitions and disposals (including plots of land) often involve the transfer of a company that holds the property and/or real estate activities.

Most subsidiaries (except for the Holding, sub-holding(s) and Financing Vehicle) are such special purpose real estate entities created to structure real estate transactions (acquisition of land and real estate development activities).

The summary of incorporations, acquisitions and disposals of subsidiaries (and other business units) realized by the Company during the year ended on 31 December 2023 is presented below. The acquisitions and disposals of real estate subsidiaries are treated in accordance with the accounting policy as described in section 1.5.2 and 1.5.3.

4.1. ACQUISITIONS AND INCORPORATIONS OF SUBSIDIARIES

During 2023, no (share) transactions with related parties took place.

4.2. DISPOSAL OF SUBSIDIARIES

On 23 November 2023, the shares in P22 Łódz sp. z o.o. were sold by Granbero Holdings Limited to Budomal Estate sp. z o.o.Targowa sp.k. for the nominal value of 2.5 KPLN.

4.3. MERGERS, DE-MERGERS AND LIQUIDATIONS OF SUBSIDIARIES

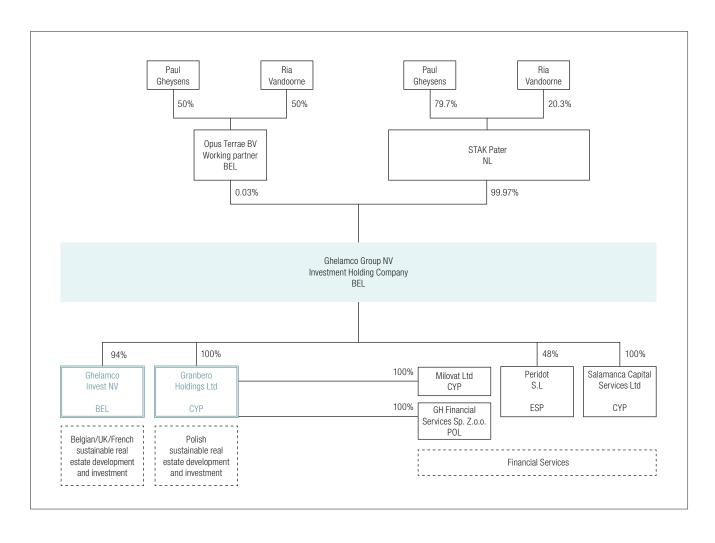
In 2023, there have been no mergers or liquidations of subsidiaries.

4.4. TRANSFER OF SUBSIDIARIES

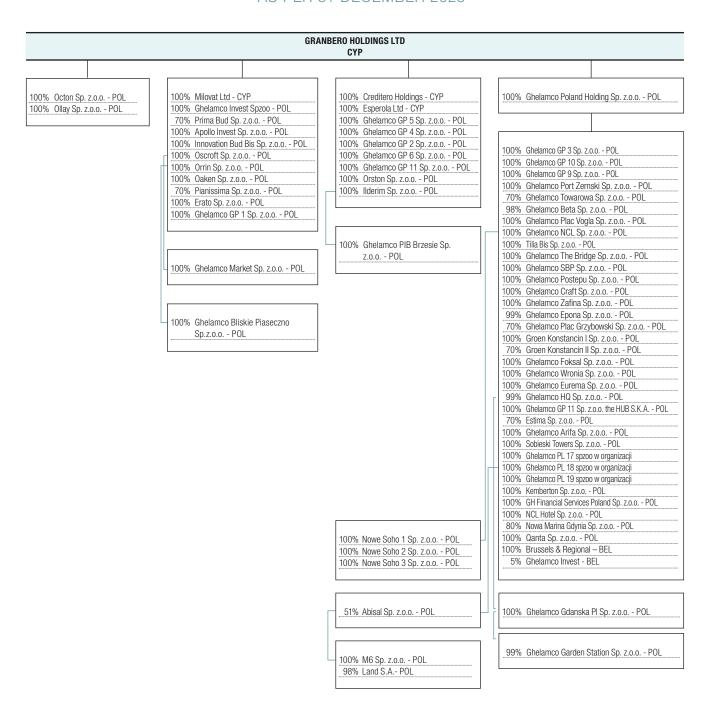
In December 2023, Ghelamco Poland Holding Sp.z.o.o. acquired a minimum stake of 4.77% in a related party, Ghelamco Invest NV, for an amount of 17.4 MEUR. The management has opted to invest in Ghelamco Invest NV, as the company is exploring new techniques such as datacenters resulting in building up expertise that can be shared with her Polish operations. The Polish operations of the group will be able to take a headstart in applying these techniques in their territory.

5.1. INVESTMENT HOLDING AS PER 31 DECEMBER 2023

5. GROUP STRUCTURE



5.2. POLISH REAL ESTATE DEVELOPMENT AND INVESTMENT AS PER 31 DECEMBER 2023



6. INVESTMENT PROPERTY

The Company's current strategy is to keep commercial property for rental purposes while residential properties are dedicated for sale.

Plots of land held, for which the management determines that the plot will be used in a project generating rental income, are classified as Investment Properties on 31 December 2023 and 31 December 2022.

Investment Properties are stated at fair value determined either by independent appraisers or by management and are classified in four categories:

- A. Land without pre-permit approval, held for capital appreciation or undetermined use (fair value usually based on comparative method);
- B. Land with pre-permit approval held for development and investment (fair value based on the potential of realising leasable sqm, based on the residual method);
- C. Land + Construction ongoing (fair value based on the residual method);
- D. Completed Projects held for investment (fair value based on income/yield/DCF method).

SPV	Commercial Name	Valuation	Cat	31/12/2023	31/12/2022
				KEUR	KEUR
POLAND					
Apollo Invest Sp.z.o.o.	Warsaw UNIT	BNP	D	300,370	294,300
Ghelamco GP 11 Sp. z o.o. The HUB SKA	The Warsaw HUB Hotel	n/a	n/a	0,00	74,840
Sobieski Towers sp. z o.o.	Sobieski Tower	Axi Immo	В	57,471	55,567
Ghelamco Market sp. z o. o.	Mszczonow Logistics	Man	A	2,816	2,758
Ghelamco SBP sp. z o.o.	Synergy Business Park Wroclaw	JLL	В	28,858	23,756
Ghelamco The Bridge sp. z o.o.	The Bridge (former Bellona Tower)	BNP	С	126,647	79,034
Ghelamco Wronia sp. z o.o.	Wola project (former Chopin + Stixx)	Savills	В	69,914	55,478
Ghelamco Craft sp. z o.o.	Craft (Katowice)	Man	D	23,000	28,115
Estima Sp. z o.o.	Kreo (Kraków)	BNP	С	41,102	29,541
Abisal Spzoo	Land	Newmark	А	24,500	26,400
Ghelamco Plac Grzybowski sp. z o.o.	Plac Grzybowski	KNF	В	46,649	43,640
Ghelamco Towarowa sp. z o.o.	VIBE	Axi Immo	С	82,515	56,722
Right of use asset		Man	n/a	19,247	16,049
TOTAL				823,089	786,200

Legend: KNF = Knight Frank, JLL = Jones Lang Lasalle, BNP = BNP Paribas real estate, Savills = Savills, Axi Immo = Axi Immo, Man = Management valuation, Newmark = Newmark Polska

Balance at 31 December 2021	667,087
Acquisition of properties	19,293
Subsequent expenditure	75,944
Transfers	
Assets classified as held for sale	-4,300
Other transfers	5,602
Adjustment to fair value through P/L	48,947
Disposals	-17,209
Effect of movements in exchange rates	-7,142
other	-2,022
Balance at 31 December 2022	786,200
Acquisition of properties	
Subsequent expenditure	110,443
Transfers	
Assets classified as held for sale	
Other transfers	
Adjustment to fair value through P/L	-33,217
Disposals	-74,840
Effect of movements in exchange rates	30,867
other	3,636
Balance at 31 December 2023	823,089

			_	_	
Categories	A	В	С	D	Total
Balance at 1 January 2022	89,887	148,615	54,787	355,726	649,015
Acquisition of properties			19,293		19,293
Acquisition through business combinations					0
Subsequent expenditure (*)	-469	7,391	34,167	27,714	68,803
Transfers					
Assets classified as held for sale				-4,300	-4,300
Other transfers	-62,033		67,635		5,602
Adjustment to fair value	854	19,800	19,879	8,414	48,947
Disposals				-17,209	-17,209
Other					0
Balance at 31 December 2022	28,239	175,806	195,761	370,345	770,151
Right of use asset					16,049
					786,200
Acquisition of properties					0
Acquisition through business combinations					0
Subsequent expenditure (*)	1,846	16,167	91,061	32,236	141,310
Transfers					
Assets classified as held for sale					0
Other transfers			-28.115	28.115	0
Adjustment to fair value	-3,689	7,846	-6,092	-31,282	-33,217
Disposals				-74,840	-74,840
Other				438	438
Balance at 31 December 2023	26,396	199,819	252,615	325,012	803,842
Right of use asset					19,247
					823,089

(*) in this detailed overview net of CTAs (and other)

Throughout the year 110 MEUR (additional) construction expenditures occurred on the Investment Properties mainly: the Bridge, Craft, Kreo, Warsaw Unit and VIBE.

A total of 33 MEUR less value was recognised on the ongoing projects and is mainly related to the yield decompression in the Polish market.

In 2023, the Company concluded the sale of the HUB hotel (19,800 sqm and 305 sqm retail unit on the ground level) with the third party investor Corum XL with a transaction value of 69 MEUR.

The transfers, mentioned under the other transfers are connected with the progress in the development process of the Craft project.

For the right of use balance in connection with the adoption of IFRS 16, reference is made to note 16.

Amounts that have been recognized in the Income Statement include the following:

KEUR	2023	2022
Rental Income	21,389	22,466

The rental income for 2023 relates to the rent from commercial projects mainly The Warsaw HUB Hotel (till the moment of sale in December 2023) and Warsaw UNIT. The decrease of 1.1 MEUR compared to last year is connected with the sale of the Warsaw HUB in 2022 (2 office towers and part of the retail) consequently decreasing the related rental income as no longer existing in 2023.

FAIR VALUE HIERARCHY

The independent valuers provide the fair value of the Company's investment property portfolio every six months in their resp. valuation reports. The fair value measurement for all of the Investment Property (Under Construction (UC)), valued by the independent valuers, is categorized as a level 3 fair value based on the inputs to the valuation technique used.

VALUATION TECHNIQUES

Income approach method:

The valuation model converts the future amounts (e.g. cash flows of income and expenses) to a single current (i.e. discounted) amount, reflecting current market expectations about those future amounts. The yield / capitalisation method and the discounted cash flow (DCF) method are the most commonly used valuation techniques within the income approach category.

Yield method or capitalisation model:

The valuation model determines the value based on the expected net operating income of the property for a stabilised year and a yield which reflects a risk free rate of investment, a market risk and non-market or unsystematic risk factors which are factors associated with the individual asset.

DCF method:

The valuation model considers the present value of net cash flows to be generated from the property, taking into account the expected rental growth rate, voids periods, occupancy rate, lease incentives costs such as rent-free periods and other costs paid by tenants. The expected net cash flows are discounted using risk adjusted discount rates. Among other factors, the discount rate estimation considers the quality of a building and its location, tenant credit quality and lease terms.

Residual valuation method:

The residual valuation method is based on the concept that the value of a property with development potential is derived from the value of the delivered property minus the cost of undertaking that development, including a profit for the developer.

In some cases, a single valuation technique will be appropriate, whereas in others multiple valuation techniques could be appropriate.

Main part of Polish IP(UC) and AHS (Assets Held for Sale) relates to office projects (with often retail space on the ground floor), which are valued based on the residual value method (for IPUC) and income approach/yield/DCF method (for delivered projects).

SIGNIFICANT ASSUMPTIONS

The average yields (or capitalization rates) used in the expert valuation reports on 31 December 2023 are as follows:

• 4.70% to 7.80% for Polish projects, depending on the location, specifics and nature of the project (vs. 4.70% to 8.25% last year).

To arrive at the relevant capitalization rates (yields) the valuers have considered the most recent investment transactions in the commercial property segment in Warsaw and locations where the Company is present, as well as the expectations of investors present in the Polish and international markets.

The average rent rates used in the expert valuation reports are as follows:

- 14.5 EUR/sqm/month to 26 EUR/sqm/month for office space (vs. 14.5 EUR to 25.5 EUR/sqm/month last year);
- 15.5 EUR/sqm/month to 27 EUR/sqm/month for retail space (vs. 13.5 EUR to 24.0 EUR/sqm/month last year), depending on the location, specifics and nature of the project.

The above market rents for the resp. projects are determined by the valuers based on their review of recently signed lease agreements for comparable projects in the same market. For the office projects in Warsaw, it concerns modern office buildings with retail part recently leased to domestic and international tenants on long-term leases. This market rent analysis also takes into account the economic profile of the city, supply and demand of comparable office buildings, existing as well as potential competition, location within the city, unit size and specifications.

Other main considered assumptions and parameters are average applicable vacancy rates and (re-letting) void periods and incentives offered by landlords to tenants (like fit-out budgets and rent-free periods). Average rent-free period on the Warsaw office market is currently 7 months (for 5-year lease agreements).

SENSITIVITY ANALYSIS

On 31 December 2023, the Company has the following income producing investment property in portfolio which is valued at 300,370 KEUR (Warsaw UNIT). An increase/decrease of 100 basis points in the yield, with all other variables held constant, decreases/increases the IP value by approx. 44,499 KEUR. The impact of the yield sensitivity on the value of the investment property is mainly driven by the delivery and operations of both projects.

The investment properties (under construction) (category B and C) are valued using a number of assumptions in terms of e.g. construction cost, expected rental values, etc. that are interlinked and for which a sensitivity analysis per variable would not make sense.

We also refer to note 1.9 for a description of the valuation process and methodology.

7. PROPERTY DEVELOPMENT INVENTORY

The Property Development Inventories amount to 55,156 KEUR on 31 December 2023 (vs 100,553 KEUR as per 31 December 2022).

	Carrying value (at cost) at 31 December 2023 - KEUR	Carrying value (at cost) at 31 December 2022 - KEUR
POLISH PROJECTS		
GROEN/Konstancin	14,735	7,164
Nowa Marina Gdynia	14,312	13,007
Bliskie Piaseczno	5,572	13,419
Port Zeranski	4,692	4,160
P.I.B.	3,637	3,267
The Bridge - residential part	1,557	1,443
Erato	1,487	1,474
Garden Station	1,381	1,380
Pianissima	914	910
Nowe Centrum Łodzi (former Azira)	-	29,281
Postepu	-	12,851
Foksal 13/15	-	3,219
Other	124	97
Right of use asset	6,745	8,881
TOTAL POLAND	55,156	100,553

The Property Development Inventories decreased by 45,397 KEUR compared to prior year. The main movements were related to:

- The Groen project (+7,571 KEUR) in connection with the further and well advanced construction of phase 2 in 2023;
- The Bliskie Piaseczno project (-7,847 KEUR) related to the handover of all appartements of phase 1 in 2023;
- The Nowe Centrum Łodzi project (-29,281 KEUR) related to the sale of the property including land, buildings, and all related rights in 2023;
- The Postepu project (-12,851 KEUR) related to the sale of the right of perpetual usufruct of the project in 2023; and
- \cdot The Foksal project (-3,219 KEUR) related to the delivery of the last sold residential units.

The remaining movement is explained twofold by development activities on several ongoing other projects and the change in Right of use asset. Reference is also made to note 6 and 16 for the updated Right of use balance (6,745 KEUR per 31 December 2023) in accordance with IFRS 16. The decrease in the balance is mainly a result of the sales of Postepu and Foksal 13/15.

The carrying value of inventories has been supported by feasibility studies based on the expected development scenario or recent sales transactions.

Further reference is also made to section 3.

8. EQUITY ACCOUNTED INVESTEES

Equity accounted investees, the (50%) participating interest in P22 Lódz Sp. z o.o. was sold in November 2023, which was connected to a plot for the future development of an office project.

9. NON-CURRENT RECEIVABLES & PREPAYMENTS AND CURRENT TRADE & OTHER RECEIVABLES

9.1. NON-CURRENT RECEIVABLES & PREPAYMENTS AND CURRENT TRADE & OTHER RECEIVABLES

	Note	31/12/2023	31/12/2022
Non-current			
Receivables from related parties	28.3	737,082	579,418
Trade and other receivables		19,823	17,642
Total non-current receivables and prepayments		756,905	579,060

NON-CURRENT RECEIVABLES FROM RELATED PARTIES

All non-current loans to related parties are granted for a term of 3 to 5 years. Contractual interest rates on non-current receivables to related parties for 2023 were as follows: Euribor + margins in the range between 2% and 4%.

Further reference is made to Note 28.3.

Receivables from related parties mainly relate to loans receivable towards Peridot SL (Spain), Salamanca Ltd (Cyprus) and Ghelamco Group NV, parent company of the Company. These loans have been granted mainly for the financing of other projects under the control of the ultimate beneficial owners.

NON-CURRENT TRADE AND OTHER RECEIVABLES

Non-current trade and other receivables as of 31 December 2023 mainly consist of:

- Capitalised rent free and agency fees at the level of Apollo Invest Sp. z.o.o., in connection with the leasing of Warsaw UNIT project: 12,836 KEUR; and
- Capitalised rent free and agency fees at the level of Ghelamco Towarowa sp. z o.o., in connection with the leasing of the VIBE project: 350 KEUR; and
- · Other loans receivable: 6,637 KEUR.

The carrying amounts of non-current receivables reflect their fair value determined based on the future cash flows discounted at the prevailing rate for a similar instrument for an issuer with a similar rating.

9.2. CURRENT TRADE & OTHER RECEIVABLES

	Note	31/12/2023	31/12/2022
Current			
Receivables from related parties	28.3	2,601	3,225
Receivables from third parties		21,519	4,520
Less: allowance doubtful debtors (bad debt provision)		0	0
Net trade receivables		24,120	7,745
Other receivables		2,773	3,253
Related party current accounts	28.3	6,563	111,985
VAT receivable		7,148	7,588
Prepayments		1,167	1,072
Interest receivable		66,121	72,796
Total current trade and other receivables		107,892	204,439

CURRENT TRADE AND OTHER RECEIVABLE

The carrying amounts of trade and other receivables reflect their fair values determined based on the future cash flows discounted at the prevailing rate for a similar instrument of an issuer with a similar credit rating.

Trade receivables with related parties (and prepayments, see below) include invoices for construction, engineering and other services as described in Note 28.3.

The current trade and other receivables decreased by 97 MEUR as a result of the classification of the current related party receivable versus Ghelamco Group to long term related party receivables in view of the nature of the receivable. Furthermore compensated by an increase of the interest receivable for an amount of 6.7 MEUR.

Outstanding balance on related party current accounts receivable (6,563 KEUR in total) is mainly towards Safe Invest (2,262 KEUR), Tallink Investments (2,473 KEUR) and Ghelamco European Property Fund (1,828 KEUR) and relates to short-term deposits of excess funds by the Company.

INTEREST RECEIVABLE

The interest receivable balance mainly includes interests receivable from related parties for an amount of 66,121 KEUR. The evolution compared to last year is attributable to the level of outstanding related party receivable balances and the timing of collection of outstanding interest receivables.

VAT RECEIVABLE

The outstanding balance as of 31 December 2023 relates to VAT receivables, mainly on the following projects: Warsaw UNIT, The Bridge, Craft, Kreo, Abisal and Nowa Marina.

The SPVs involved may either apply to the tax authorities for an immediate cash refund of the VAT receivables or may offset the VAT receivable against any VAT payables.

VAT receivables are the result of VAT paid on the development and construction expenditures.

CREDIT RISK EXPOSURE AND IMPAIRMENT

Trade and other receivables disclosed above are classified as amortised costs items and thus measured at amortized cost. The amounts presented in the balance sheet are, to the extent applicable, after allowances for doubtful receivables.

The Company recognises loss allowances for ECLs on trade and other receivables, in connection with the requirements of IFRS 9.

The maximum exposure to credit risk on the reporting date is the carrying amount of each class of financial assets mentioned above. The Company does not hold any collateral as security over these balances, as a large part of accounts receivable balances are with related parties, controlled by the ultimate beneficial owners of the Ghelamco Group.

As of 31 December 2023 and 2022, trade and other receivables disclosed above do not include significant amounts which are past due at the end of the reporting period and against which the Company has not recognized an allowance for doubtful receivables, as deemed necessary.

Based on the ECL analysis, the Company did not identify material impairment losses on date of initial application or at year-end.

10. DERIVATIVES

There are no outstanding balances related to the market value of derivatives as of 31/12/22 and 31/12/21.

Also refer to section 2.1.1 above.

11. CASH AND CASH EQUIVALENTS

	31/12/2023	31/12/2022
Cash at banks and on hand	52,682	19,402

Cash at bank earns interest at floating rates based on daily bank deposit rates. Short-term deposits are placed for various periods not more than three months, depending on the Company's immediate cash requirements, and earn interest at the respective short-term deposit rates.

Cash is held with reputable banks. For that, the credit risk on cash balances is deemed low.

	31/12/2023	31/12/2022
Restricted cash	57,037	0,00

Granbero was successful in placing new bonds in the last quarter of 2023 with a view on the redemption of the maturing bonds beginning of 2024. The proceeds of these bonds were placed on blocked accounts with the corresponding settling banking partner. Therefore, the proceeds of these bonds were booked within the caption of restricted cash. These proceeds can only be used to repay these maturing bonds for an amount of 57 MEUR. At the date of this report, the bonds have properly been repaid.

12. SHARE CAPITAL AND SHARE PREMIUMS

	31/12/2023	31/12/2022
Authorised capital	67	67
Share premiums	495,903	495,903
issued and fully paid	495,970	495,970

Authorised capital consists of 67,335 shares, fully paid.

At 31 December 2023, the Company's direct shareholders are:

· Ghelamco Group NV (Belgium) - 100%

12.1. DISTRIBUTION OF DIVIDENDS BY THE COMPANY

In the course of 2023 and 2022, no dividends have been declared or distributed.

12.2. NON-CONTROLLING INTERESTS

	31/12/2023	31/12/2022
Balance at beginning of the year	1,909	2,107
Share of profit for the year	-2,553	-1,337
Acquistions/disposals	-245	1,139
Balance at end of the year	-889	1,909

The result attributable to non-controlling interests decreased in current year. The movement is mainly related to the current year net result of Land S.A.

13. RESERVED AND RETAINED EARNINGS

Reserves and retained earnings on the balance sheet date are as follows:

	Cumulative translation reserve	Retained earnings
At 1 January 2021	13,155	531,321
Cumulative translation differences	2,371	
Dividend distribution to the ultimate shareholders		
Change in the consolidation scope		-481
Other		-6
Result for the year		40,764
At 31 December 2021	15,526	571,598
At 1 January 2022	15,526	571,598
Cumulative translation differences	-1,442	
Dividend distribution to the ultimate shareholders		
Change in the consolidation scope		
Other		-5
Result for the year		-24,460
At 31 December 2022	14,084	547,133

14. INTEREST-BEARING LOANS AND BORROWINGS

14.1 14.2 14.3 16	17,004 230,101 40,731 20,910	176,927 209,193 14,323 23,134
14.2 14.3	230,101 40,731	209,193 14,323
14.2 14.3	230,101 40,731	209,193 14,323
14.3	40,731	14,323
	······	
16	20,910	23 134
		20,104
	308,746	423,577
14.1	211,000	52,747
14.2	133,743	9,006
14.3	0	18,822
16	5,080	1,795
	349,823	82,370
	658,569	505,947
_	14.2 14.3	14.2 133,743 14.3 0 16 5,080 349,823

14.1. BANK BORROWINGS

During the year, the Company obtained new secured bank loans expressed in EUR and PLN and drew on existing credit facilities for a total amount of 36.2 MEUR, all Euribor and Wibor based. On the other hand, reimbursements and refinancings have been done for an amount of 37.9 MEUR, net of prolongation of a number of borrowings, bringing the total outstanding amount of bank borrowings to 228.0 MEUR (compared to 229.7 MEUR at 31/12/2022).

Bank borrowings	
Balance at 1 January 2023	229,674
Repayment of bank borrowings	-37,904
Proceeds from loans and borrowings	36,233
Other	0
Balance at 31 December 2023	228.004

The overal decrease in bank borrowings by 1,671 KEUR is mainly the result of the shift of the loan of The Bridge project from Haitong Bank to Santander Bank. When securing debt finance for its (larger) projects, the Company always negotiates long-term agreements with its banks. Under these agreements, the bank swaps land acquisition loans into development loans (additional approx. 2-4 year term) and swaps development loans into investment loans (usually 3 to 5 years term) upon the fulfilment of pre-agreed conditions.

Most banking partners of the Company have accepted the above as a "framework" for past, current and future co-operation.

For the purpose of these financial statements, the Company treated its bank borrowings (or the maturing part of it) as current when the swap date from "acquisition loan into development loan" falls within the next accounting year (see Note 1.18 and 2.1.2.). At 31 December 2023, the Company has bank loans available to be drawn for a total amount of 26.5 MEUR, which is merely related to the construction agreement and facility agreement of 51 MEUR for the financing of the construction of the new VIBE project.

Concerning the outstanding short-term borrowings, it is to be mentioned that, in the course of 2024, part of remaining short-term debt will actually be reimbursed following the contractual terms and part will be prolonged or refinanced (e.g. through a swap to investment loan).

Additionally on 29 February 2024, 15 MEUR of the bank loan to Apollo Invest Sp.z o.o. was partially repaid to the senior lenders resulting in a reduction of the loan balance to 162.5 MEUR along with the extension of the maturity of that loan by 18 months to March 2026.

Summary of contractual maturities of bank borrowings, including interest payments.

		31/12/2023						31/12/2022
	<1 y	between	>5y	total	<1 y	between	>5y	total
		2 and 5 y				2 and 5 y		
Land acquisition loans					-	-	-	-
Construction loans	36,602	19,204		55,806	59,422	191,946	-	251,368
Investment loans	182,382			182,382			-	
Total	218,984	19,204	0	238,188	59,422	191,946	0	251,368
Percentage	92%	8%	0%	100%	24%	76%	0%	100%

BANK BORROWINGS BY CURRENCY

Main part of external bank borrowings are Euro denominated except for some VAT financing (PLN loans).

INTERESTS ON BANK BORROWINGS - INTEREST RATE RISK

Interests on land acquisition and development loans are considered as floating (although the variable component of the interest formula is fixed for a period not superseding one year).

As at 31 December 2023, the Company had an investment loan of 177.5 MEUR related the Warsaw Unit.

Depending on the project and the securities required by the bank, following margins on floating rates are applicable in Poland: between 2.8% and 4.0%.

Average margin		Land acquisition loan		Construction loan		Investment loan
	2023	2022	2023	2022	2023	2022
Poland	N/A	N/A	3.5%-4.0%	2.6%-4.0%	2.6%-3.0%	N/A

INTEREST SENSITIVITY ANALYSIS

An increase/decrease of 100 basis points in the (average) interest rates on the floating rate bank debt at the reporting date, with all other variables remaining stable, would have resulted in a 2,288 KEUR lower/higher profit before tax for 2023. This sensitivity analysis excludes borrowing costs that have been capitalized.

14.2. OTHER BORROWINGS: BONDS (363,844 KEUR; OF WHICH 230,101 KEUR LONG-TERM AND 133,743 KEUR SHORT-TERM)

Bank borrowings	Poland
Balance at 1 January 2023	222,819
Repayment of other borrowings	-70.299
Proceeds from other borrowings	182,093
Other (CTA, costs)	17,521
Balance at 31 December 2023	352,134

On 2 February 2021, Ghelamco Invest Sp. z o.o. enacted its new Bonds Issue Programme (number IX) for an amount of max. 400,000 KPLN, allowing both public offerings and private placements of bonds to finance investment projects. Bonds series issued under this programme are secured by a guarantee granted by Granbero Holdings Ltd. Within this new programme, following bonds tranches have been issued:

- on 10 March 2021, an amount of 35,000 KPLN (series PU1). These bonds mature on 16 December 2024 and bear an interest of Wibor 6 months + 5.0%;
- on 25 March 2021, an amount of 285,000 KPLN (series PU2). These bonds mature on 16 December 2024 and bear an interest of Wibor 6 months + 5.0%; and
- on 8 June 2021, an amount of 80,000 KPLN (series PU3). These bonds mature on 16 December 2024 and bear an interest of Wibor 6 months + 5.0%.

On 10 June 2021, Ghelamco Invest Sp. z o.o. enacted its new Bonds Issue Programme (number X) for an amount of max. 200,000 KPLN, allowing both public offerings and private placements of bonds to finance investment projects. Bonds series issued under this programme are secured by a guarantee granted by Granbero Holdings Ltd. Within this new programme, following bonds tranches have been issued:

- on 16 July 2021, an amount of 30,000 KPLN (series PW1). These bonds mature on 16 July 2025 and bear an interest of Wibor 6 months + 5.0%;
- on 29 December 2021, an amount of 35,000 KPLN (series PW2). These bonds mature on 29 September 2025 and bear an interest of Wibor 6 months + 5.0%; and
- on 11 January 2022, an amount of 135,000 KPLN (series PW3). These bonds mature on 29 September 2025 and bear an interest of Wibor 6 months + 5.0%.

In September 2022, Ghelamco Invest Sp. z o.o. established the Ghelamco Invest Poland Green Bond Framework. An independent second party opinion has been received on the Ghelamco Invest Poland Green Bond Framework from Sustainalytics, a leading independent rating and analytics company. Ghelamco Invest Sp. z o.o. enacted its new Green Bonds Issue Programme (number XI) within this framework for an amount of max. 150,000 KEUR, allowing both public offerings and private placements. In accordance with the Ghelamco Invest Poland Green Bond Framework, one of the elements of the Ghelamco Invest Sp. z o.o. strategy is to expand its activities by conducting investment activities in projects eligible for financing or refinancing, implemented by the Project Company or Project Companies for the purpose of: (i) development or construction of office construction projects having or designed to obtain appropriate certificates; (ii) the development or construction of residential or institutional lease (PRS) projects or the acquisition of such buildings (or parts thereof) for regeneration and conversion; (iii) financing or refinancing projects, investments and expenditure on renewable energy sources such as solar and wind farms (offshore), installations or equipment (ultimately energy-neutral buildings). Within this new programme, following bonds tranches have been issued:

- on 3 February 2023, an amount of 30,000 KPLN (series PZ1). These 3-year bonds mature on 3 February 2026 and bear an interest of WIBOR 6M + 5%;
- \cdot on 27 February 2023, an amount of 30,000 KPLN (series PZ2). These bonds mature on 3 February 2026 and bear an interest of WIBOR 6M + 5%;
- on 23 March 2023, an amount of 180,000 KPLN (series PZ3). These bonds mature on 3 February 2026 and bear an interest of WIBOR 6M + 5%;
- on 26 September 2023, an amount of 340,000 KPLN (series PZ4). These bonds mature on 26 March 2027 and bear an interest of WIBOR 6M + 5%;
- on 27 October 2023, an amount of 65,000 KPLN (series PZ5). These bonds mature on 26 March 2027 and bear an interest of WIBOR 6M + 5%;
- on 27 December 2023, an amount of 5,000 KEUR (series PZ6). These bonds mature on 7 December 2027 and bear an interest of EURIBOR 6M + 5%.

On 1 June 2023, Ghelamco Invest Sp. z o.o. enacted its new Bonds Issue Programme (number XII) for an amount of max. 250,000 KPLN, allowing both public offerings and private placements of bonds to finance investment projects. Bonds series issued under this programme are secured by a guarantee granted by Granbero Holdings Ltd. Within this new programme, following bonds tranches have been issued:

• on 28 November 2023, an amount of 125,000 KPLN (series PPZ1, PPZ1B). These bonds mature on 16 October 2027 and bear an interest of Wibor 6 months + 5.0%;

The proceeds of the above bond issues have been applied to redeem other/existing outstanding bonds, to service the (interests on) the resp. bond programmes and for the financing of the Company's further investment projects within the Warsaw metropolitan

area, in Wroclaw or Katowice.

The Company has in the current period redeemed outstanding bonds (partly through early redemption, partly on maturity date) for an amount of 305,659 KPLN namely:

- In March 2023, a number of bonds series (PPO, PPR have been redeemed for a total amount of 21,027 KPLN, through early redemption.
- In April 2023, a number of bonds series (PPO) have been redeemed for a total amount of 49,300 KPLN, through early redemption.
- In September 2023, a number of bonds series (PS, PT, PU2) have been redeemed for a total amount of 203,658 KPLN, through early redemption.
- In October 2023, a number of bonds series (PPP, PPR, PPS) have been redeemed for a total amount of 29,928 KPLN, through early redemption.
- In November 2023, a number of bonds series (PPP, PPS) have been redeemed for a total amount of 732 KPLN, through early redemption.
- In December 2023, a number of bonds series (PPP, PPS) have been redeemed for a total amount of 1,015 KPLN, through early redemption.

On May 25, 2023, Estima Sp. z o.o., the project company implementing the Kreo office project in Krakow, signed a program agreement with the investor for the issue of project bonds up to the amount of EUR 9.8 million.

On 25 May 2023, Ghelamco Craft Sp. z o.o., the project company implementing the Craft office project in Katowice, signed a programme agreement with the investor for the issue of project bonds up to the amount of EUR 10.7 million.

The effect of the evolution in the PLN/EUR exchange rate on the net movement in outstanding bonds amounts to 17.5 MEUR (positive).

Total bonds balance outstanding per balance sheet date (352,134 KEUR) represents the amount of issue (1,531 MPLN) less capitalized issue costs, which are amortised over the term of the bonds.

After year-end, on 15 January 2024, the Company redeemed on maturity date the remaining PPP series of bonds (176,591 KPLN) the remaining PPR series of bonds (19,515 KPLN) and the remaining PPS series of bonds (51,893 KPLN). The cash was collected through the issuance of new bonds in the last quarter of 2023 (see as well the restricted cash included for an amount of 57 MEUR).

On 7 February 2024, the Company issued new bonds (within the XII bond issue programme) for an amount of 125,0000 KPLN (series PPZ2). These bonds mature on 7 February 2024 and bear an interest of WIBOR 6M + 5%.

Summary of contractual maturities of bonds, including interest payments:

				31/12/2023				31/12/2022
	<1 y	between	>5y	total	<1 y	between	>5y	total
		2 and 5 y				2 and 5 y		
Bonds	155,724	270,791	0	426,514	31,858	229,823	0	261,681
Total	155,724	270,791	0	426,514	31,858	229,823	0	261,681
Percentage	37%	63%	0%	100%	12%	88%	0%	100%

INTEREST SENSITIVITY ANALYSIS

An increase/decrease of 100 basis points in the (average) interest rates on the floating rate bonds debt at the reporting date, with all variables held constant, would have resulted in a 2,875 KEUR lower/higher profit before tax for 2023.

14.3. OTHER BORROWINGS: (40,731 KEUR; OF WHICH 40,731 KEUR LONG-TERM AND 0,00 KEUR SHORT-TERM)

31/12/2023 - 40,731 KEUR

The other long-term borrowings as at 31 December 2023 included the following related party balances:

Peridot SL: 2,279 KEUR
Stareti Holding Ltd: 202 KEUR
Safe Invest: 2,400 KEUR

· Ghelamco Poland Sp. z o.o.: 4,710 KEUR

And also:

- 10,000 KEUR short-term loan from a third party investor, related to some specific Polish projects, maturing on 22/12/2025 and bearing an interest rate of 15,00%;
- 11,673 KEUR short-term loan towards the partner in the LAND project;
- 1,491 KEUR long-term loan from the partner in the Nowa Marina project;
- · 4,527 KEUR long-term loan from the partner in the Plac Vogla project; and
- \cdot 3,450 KEUR long-term loan from a third party investor, bearing an interest rate of 7%.

31/12/2022 - 33,145 KEUR

The other long-term borrowings as at 31 December 2022 included the following related party balances:

· Peridot SL: 2,224 KEUR

· Salamanca Capital Services Ltd: 71 KEUR

· Safe Invest : 2,200 KEUR

· Ghelamco Poland Sp. z o.o.: 4,710 KEUR

And also:

- 8,000 KEUR short-term loan from a third party investor, related to some specific Polish projects, maturing on 31/12/2023 and bearing an interest rate of 9.5%;
- · 10,822 KEUR short-term loan towards the partner in the LAND project;
- \cdot 1,921 KEUR long-term loan from the partner in the newly acquired Nowa Marina

project; and

• 3,198 KEUR long-term loan from a third party investor, bearing an interest rate of 7%.

INTEREST SENSITIVITY ANALYSIS

An increase/decrease of 100 basis points in the (average) interest rates on the intercompany debt at the reporting date, with all variables held constant, would have resulted in a 94 KEUR lower/higher profit before tax for 2023.

14.4. LEASE LIABILITIES (25,990 KEUR; OF WHICH 20,910 KEUR LONG-TERM AND 5,080 KEUR SHORT-TERM)

The lease liabilities (long-term and short-term) fully relate to non-cancellable leases for the land rights of the resp. Polish projects. These lease commitments have been recognised in accordance with the requirements of IFRS 16 "Leases". Further reference is made to note 16.

Summary of the undiscounted contractual maturities of lease liabilities:

1.960	
5,876	6,987
93,118	107,254
100,954	117,401
	1,960 5,876 93,118 100,954

14.5. MISCELLANEOUS INFORMATION

The Company also has access to the following additional sources of financing:

- additional capacity on the debt ratio (Ghelamco chooses to keep a substantial margin on the Loan to Value ratio);
- potential to take up further financing on completed projects based on Loan to Value (LTV) instead of Loan to Cost (LTC);
- access to alternative financing, mainly in the form of bond issues or mezzanine financing. In this respect reference is made to the resp. bearer bonds issues in Poland (1,531 MPLN total outstanding bonds at 31 December 2023).

No defaults of payments or breaches under borrowing agreements occurred as of 31 December 2023.

Bank borrowings are secured by amongst others the property development projects of the Company, including land and in-process construction, pledge on SPV shares, etc. For corporate guarantees and/or suretyship agreements issued by Granbero Holdings Ltd on bank loans, reference is also made to note 26.1.

The loan agreements granted by the banks are sometimes subject to a number of covenants (Loan to Value, Loan to Cost, and Debt Service Cover). During the year and per end of the year, there were no events of default in respect of these borrowings.

• The bonds are secured by a redemption surety granted by Granbero Holdings Ltd. (the Company).

In addition, the terms and conditions of the bond issues have been complied with as of balance sheet date. In this respect, reference is made to the related bi-annual covenant testing which is published on the Company's website.

The observed evolution in the above financial debt includes an immaterial amount of non-cash movements, related to capitalized transaction costs which are amortized over the duration of the debts.

The table below summarizes all financial instruments by category in accordance with IFRS 9 and discloses the fair values of each instrument and the fair value hierarchy:

15. FINANCIAL INSTRUMENTS

					31/12/2023
Financial instruments (x € 1 000)	FVTPL	FVOCI	Measured at amortised cost/fin. liabilities measured at amortised cost	Fair value	Fair value level
Other financial investments					
Other financial assets			17,207	17,207	2
Non-current receivables					
Receivables and prepayments			756,905	756,905	2
Restricted cash			57,037	57,037	2
Current receivables					
Trade and other receivables			100,740	100,740	2
Derivatives			-	-	
Cash and cash equivalents			52,682	52,682	2
Total Financial Assets	0	0	984,571	984,571	
Interest-bearing borrowings - non-curr.					
Bank borrowings			17,004	17,004	2
Bonds			230,101	221,956	1
Other borrowings			40,731	40,731	2
Lease labilities			20,910	20,910	2
Interest-bearing borrowings - current					
Bank borrowings			211,000	211,000	2
Bonds			133,743	123,812	1
Other borrowings			0	0	2
Lease liabilities			5,080	5,080	2
Current payables					
Trade and other payables			93,092	93,092	2
Total Financial Liabilities	0	0	751,661	733,586	

			f		31/12/2022
Financial instruments (x € 1 000)	FVTPL	FVOCI	Measured at amortised cost/fin. liabilities measured at amortised cost	Fair value	Fair value level
Other financial investments			at amortiscu cost		
Other financial assets			-84	-84	2
Non-current receivables					
Receivables and prepayments			597,060	597,060	2
Restricted cash					
Current receivables			-	-	
Trade and other receivables			196,848	196,848	2
Derivatives			-	-	
Cash and cash equivalents	-	-	19,402	19,402	2
Total Financial Assets			813,226	813,226	
Interest-bearing borrowings - non-curr.					
Bank borrowings			176,927	176,927	2
Bonds			207,578	202,851	1
Other borrowings			14,323	14,323	2
Lease labilities			23,134	23,134	2
Interest-bearing borrowings - current					
Bank borrowings			52,747	52,747	2
Bonds			10,621	10,721	1
Other borrowings			18,822	18,822	2
Lease liabilities			1,795	1,795	2
Current payables					
Trade and other payables			52,819	52,819	2
Total Financial Liabilities	-	-	558,766	554,139	

The above tables provide an analysis of financial instruments grouped into Levels 1 to 3 based on the degree to which the fair value (recognized on the statement of financial position or disclosed in the notes) is observable:

- · Level 1 fair value measurements are those derived from quoted prices (unadjusted) in active markets for identical assets or liabilities.
- Level 2 fair value measurements are those derived from inputs other than quoted prices included within Level 1 that are observable for the asset or liability, either directly (i.e. as prices) or indirectly (i.e. derived from prices).
- Level 3 fair value measurements are those derived from valuation techniques that include inputs for the asset or liability that are not based on observable market data (unobservable inputs).

The fair values of financial assets and financial liabilities are determined as follows:

- The fair values of derivative instruments are calculated using quoted prices. Where such prices are not available, a discounted cash flow analysis is performed using the applicable yield curve for the duration of the instruments for non-optional derivatives, and option pricing models for optional derivatives. Foreign currency forward contracts are measured using quoted forward exchange rates and yield curves derived from quoted interest rates matching maturities of the contracts. Interest rate swaps are measured at the present value of future cash flows estimated and discounted based on the applicable yield curves derived from quoted interest rates.
- The fair values of other financial assets and financial liabilities (excluding those described above) are determined in accordance with generally accepted pricing models based on discounted cash flow analysis.

The fair value of interest bearing liabilities does not materially differ from carrying amount, since all of them are floating interest bearing debts. The fair value of long term interest bearing debts (in absence of published price quotations in an active market) is calculated as the present value of cash flows discounted at the relevant current market interest rates adjusted for a company-specific margin. The fair value of short-term interest bearing debts and floating interest-bearing debts is assumed to be equivalent to their carrying amount.

We also refer to section 1.9 for the description of the fair value determination.

16. LEASES

Amounts recognised in the consolidated statement of financial position and the consolidated statement of profit and loss regarding lease liabilities and related right of use assets are as follows:

Roll forward Right of Use Asset IFRS 16	Right of Use Assets Investment Property	Right of Use Assets Property Dev.	Total
		Inventories	
In KEUR			
1/01/2022	18,070	6,627	24,697
Addition (new)	3,360	2,758	6,119
Disposal	-5,006	-3,135	-4,326
Revaluation	-27	-25	-52
Transfer	0	0	0
Foreign exchange revaluation	-349	-128	-476
31/12/2022	16,049	8,881	24,930
Addition (new)	0	0	0
Disposal	-1,191	-3,135	-4,326
Revaluation	3,126	301	3,427
Transfer	0	0	0
Foreign exchange revaluation	1,262	698	1,960
31/12/2023	19,247	6,745	25,991

Roll forward lease liability IFRS 16	Non-current lease liability	Current lease liability	Total
In KEUR			
1/01/2022	22,925	1,772	24,697
Addition (new)	6,119	0	6.119
Payments	0	-2,250	-2,250
Disposal	-5,357	0	-5,357
Interest charges on lease liabilities (*)	2,197	0	2,197
Classification non-curr. to curr. lease liab.	-2,307	2,307	0
Foreign exchange revaluation	-442	-34	-476
31/12/2022	23,134	1,795	24,930
Addition (new)	0	0	0
Payment	0	-1,125	-1,125
Disposal	-4,326	0	-4,326
Interest charges on lease liabilities (*)	4,551	0	4,551
Classification non-curr. to curr. lease liab.	-4,269	4,269	0
Foreign exchange revaluation	1,819	141	1,960
31/12/2023	20,910	5,081	25,991

^{(*):} included in other finance costs. Reference is made to note 24 Finance income and finance costs.

The Company has entered into non-cancellable leases for the land rights with basic lease terms of usually 99 years (Poland rights of perpetual usufruct). All leases include a clause to enable upward revision of the rental charge on an annual basis according to prevailing market conditions. The average lease-term per end 2023 is approx. 72 years in Poland.

All qualifying lease contracts have been recognised through a right-of-use asset and a corresponding lease liability.

The right-of-use assets are presented as Investment property, at fair value. The lease liabilities are initially recognized at their discounted value and are (at each reporting date) updated, considering the incremental interest rate on the one hand and the actual lease payments on the other hand.

The incremental borrowing rate is determined as the rate that the individual lessee would have to pay to borrow the funds necessary to obtain an asset of similar value

to the right-of-use asset in a similar economic environment with similar terms, security and conditions.

To determine the incremental borrowing rate, the Company:

- to the extent possible, uses recent third-party financing received by the Company as a starting point, adjusted to reflect changes in financing conditions since the third party financing was received, and
- makes adjustments specific to the lease, e.g. considering term, country, currency and applicable securities.

The applied incremental borrowing rate for the Polish activities amounts to 7.7%.

The Company is exposed to potential future evolutions in lease payments, like indexations or rate increases, which are not included in the lease liability until they take effect. When adjustments to lease payments do take effect, the lease liability is reassessed and adjusted accordingly. As to lease payments, an allocation is done between principal amount and finance cost. The finance cost is charged to profit or loss over the lease period. The finance cost is charged to profit or loss over the lease period so as to produce a constant periodic rate of interest on the remaining balance of the liability.

Right-of-use assets are measured at fair value comprising the present value amount of the initial measurement of the lease liability.

To the extent applicable, payments associated with short-term leases of equipment and vehicles and leases of low-value assets are (still) recognised on a straight-line basis as an expense in profit or loss". Short-term leases are leases with a lease term of 12 months or less. Low-value assets comprise IT equipment and small items of office furniture.

Further reference is also made section 1.7. above and notes 6,7,16 and 24.

17. DEFERRED TAXES

Deferred income tax assets and liabilities are offset when there is a legally enforceable right to offset current tax assets against current tax liabilities and when the deferred income taxes relate to the same fiscal authority. Deferred taxes arise mainly from the temporary differences in respect of valuation of IP(UC), external borrowing costs capitalized and tax losses carried forward.

in KEUR	31/12/2023	31/12/2022
Deferred tax assets	7,762	2,478
Deferred tax liabilities	-49,653	-53,662
TOTAL	-41,891	-51,184

Deferred tax assets/(liabilities) arise from the following:

In KEUR	Investment property	Temporary differences	Unused tax	losses and credits
		Other	Tax losses	Tax credits
Balance at 1 January 2022	-81,002	-17,423	8,662	-
Recognised in income statement	35,406	4,735	-1,720	
Recognised in other comprehensive income				
Recognised directly in equity				
Reclassified from equity to profit or loss				
Acquisitions				
Disposals				
Other		158		
Balance at 31 December 2022	-45,596	-12,530	6,942	-
Recognised in income statement	11,734	-2,548	452	
Recognised in other comprehensive income				
Recognised directly in equity				
Reclassified from equity to profit or loss				
Acquisitions				
Disposals				
Other		-345		
Balance at 31 December 2023	-33,862	-15,423	7,394	-

Deferred income tax assets are recognized for tax loss carry-forwards to the extent that the realization of the related tax benefit through future taxable profits is probable. Current year's increase in recognised unused tax losses is based on updated tax planning, supporting the expected recovery of these losses in the foreseeable future. Current year's investment property related deferred tax expense is as recognised in the income statement of 2023 consisted of:

- · a deferred tax gain of 6,959 KEUR;
- a gain of 4,298 KEUR which is related to the reversal of deferred tax liabilities in connection with the sale of the HUB Hotel;
- a loss of 1,232 KEUR which is related to the reversal of deferred tax liabilities in connection with the sale of the Postepu project;
- a loss of 387 KEUR which is related to the reversal of deferred tax liabilities in connection with the sale of the NCL(Lodz) project.

Last year's investment property related deferred tax expense was attributable to the recognized fair value adjustments and a gain related to the reversal of deferred tax liabilities in connection with the sale of the HUB project and the sale of (part of) the Vogla project.

The following deferred tax assets have not been recognized at the reporting date:

in KEUR	31/12/2023	31/12/2022
DTA on unused tax losses	4,316	1,363
DTA on unused tax credits		
TOTAL	4,316	1,363

Tax losses in the Polish SPVs can be carried forward for a period of 5 years. In this respect, no deferred tax assets have been recognized on tax losses carried forward in these SPVs to the extent it is deemed not probable that sufficient taxable profit will be available to allow the benefit of part of these tax losses.

Tax losses in the other countries can be carried forward for an indefinite period of time.

No deferred tax liability has been recognized on undistributed profits in the subsidiaries. It should be noted that the distribution of dividends by Polish subsidiaries to the (Cypriot) Parent would normally generate no tax charge.

18. OTHER NON-CURRENT LIABILITIES

Other non-current liabilities relate to a significant extent (4,103 KEUR) to deferred income related to Warsaw UNIT project.

The prior year balance was mainly related to a significant extent (2,736 KEUR) to deferred income related to Warsaw UNIT project.

19. TRADE AND OTHER PAYABLES

Trade and other payables are analysed as follows:

	31/12/2023	31/12/2022
Trade payables: third parties	21,425	12,372
Trade payables: related parties	45,128	29,382
Related parties current accounts payable	-	-
Interest payable	13,689	7,403
Misc. current liabilities	13,960	10,292
Deferred income	16,914	8,936
Current employee benefits	15	-
Total trade and other payables	111,131	68,385

Trade payables towards related parties include amongst others the amounts payable to the Service Holding for construction and engineering coordination services received. On 31/12/2023, the trade payables include 45,128 towards related parties (vs. 29,382 KEUR last year) and can be detailed as follows:

- · Safe Invest Sp. z o.o.: 655 KEUR (vs. 860 KEUR last year);
- · Ghelamco Poland Sp. z o.o.: 43,533 KEUR (vs. 27,758 KEUR last year);
- · Others: 940 KEUR (764 KEUR last year).

The trade payables balance increased significantly compared to prior year, the outstanding balance is mainly in connection with the construction works and fit-out works for the respective tenants on the projects of the VIBE, Bridge, Kreo, Craft and Warsaw UNIT projects during the last months of the year. Previous year's outstanding balance was mainly connected with construction works, mainly Warsaw UNIT, The Bridge, Craft and Kreo.

Interest payable 13,689 KEUR in total, mainly to third parties (vs. 7,403 KEUR last year).

Miscellaneous current liabilities mainly relate to rental guarantee provisions (2,616 KEUR in total), tax payable (11,336 KEUR), and some other accruals.

The outstanding deferred income balance mainly relates to deferred income from sales in the Bliskie Piaseczno residential project (1,294 KEUR vs. 6,260 KEUR last year), deferred income from sales in the Groen Phase 2 residential project (13,881 KEUR vs.1,610 KEUR last year), and to some deferred rent income on commercial projects. The significant decrease in the Bliskie Piaseczno balance mainly goes together with the

(commercial and construction) delivery of units in the project and the steep increase in the Groen project is related to the successful sale of units during the construction phase.

Trade and other payables are non-interest bearing and are settled in accordance with the contractual terms. The carrying amounts of trade and other payables approximate their fair value as those balances are short-term.

20. CURRENT TAX LIABILITIES

21. REVENUE The outstanding current tax payable (3,573 KEUR) is mainly related to income tax payable in Cyprus and the sale of the HUB.

REVENUE IS MAINLY GENERATED FROM THE FOLLOWING SOURCES:

in KEUR	31/12/2023	31/12/2022
Sales of Residential Projects	55,467	29,755
Rental Income	21,389	22,466
TOTAL revenue	76,856	52,221

The residential projects revenue as of 31 December 2023 relates to the delivery of the sold houses in the Bliskie Piaseczno project (18,012 KEUR), the last sold apartments in the Foksal project (5,642 KEUR), the sale of the Nowe Centrum Lodzi plot (19,809 KEUR) and the sale of the Postepu plot (12,004 KEUR).

Revenue (and related cost of sales) for the sold residential units has been recognised based on the signing of the hand-over protocols by the resp. buyers. Last year's residential revenue related to the delivery of the sold houses in the Groen Phase 1 project (12,175 KEUR), sold apartments in the Foksal 13/15 project (8,470 KEUR), the sale of the Akademik plot (5,964 KEUR) and the sold apartments in the Flisac project (3,146 KEUR).

The rental income as of 31 December 2023 relates to the rent collected from commercial projects (mainly the Warsaw HUB Hotel project till the moment of sale and Warsaw UNIT). The decrease compared to last year is connected with the sale of the Warsaw HUB in 2022 (2 office towers and part of the retail) consequently decreasing the related rental income as no longer existing in 2023.

OVERVIEW OF FUTURE MINIMUM RENTAL INCOME

The investment properties are leased to tenants under lease contracts with rentals payable on a monthly or quarterly basis. Where considered necessary to reduce credit risk, the Company may obtain bank guarantees for the term of the lease. The cash value of future minimum rental income until the first expiry date of the non-cancellable leases is subject to the following collection terms:

in KEUR	31/12/2023	31/12/2022
Future minimum rental income:		
Less than 1 year	21,548	15,755
Between 1 and 2 years	24,816	19,180
Between 2 and 3 years		
Between 3 and 4 years	28,035	20,822
Between 4 and 5 years	28,525	21,964
More than five years		
TOTAL FUTURE MINIMUM RENTAL INCOME	157,789	121,191

The future minimum rental income increased significantly by 37 MEUR to 158 MEUR. The rental income mainly relates to the signed lease agreements in Warsaw Unit, and future leases in the project Kreo and VIBE. The increase is fully attributable to the significant leases signed on VIBE project the last half year 2023.

22. OTHER ITEMS INCLUDED IN OPERATING PROFIT/LOSS

OTHER OPERATING INCOME AND EXPENSES IN 2023 AND 2022 INCLUDE THE FOLLOWING ITEMS:

Other operating income	2023	2022
Net gains on disposal of investment property	-	25,170
Other	9,469	8,368
TOTAL	9,469	33,538

The current year's other operating income mainly relates to the recharge of (finalisation) fit-out expenses to tenants in Warsaw UNIT.

Prior year's net gains on disposal of investment property related to the sale of the office and retail part of The Warsaw HUB (24,473 KEUR) and the Prochownia Łomianki retail project (697 KEUR).

Prior year's other operating income mainly related to the recharge of (finalisation) fit-out expenses to tenants in Warsaw UNIT and the Warsaw HUB and an insurance compensation.

	2023	2022
Gains from revaluation of Investment Property	-33,462	48,947

Fair value adjustments over 2023 amount to a loss of 33,462 KEUR (vs gain of 48,947 KEUR last year). This is mainly the result of the yield decompression in the European markets, characterized by protracted price discovery processes across all asset types. Main negative fair value adjustments have been recognised on Warsaw UNIT (-11,336 KEUR) and Craft (-19,945 KEUR).

	2023	2022
Other operating expenses		
Housing costs	-	-47
Taxes and charges	-1,711	-3,263
Insurance expenses	-240	-230
Audit, legal and tax expenses	-2,412	-6,569
Promotion	-262	-494
Sales / agency expenses	-7,529	-11,889
Rental quarantee expenses	-5,009	-3,000
Maintenance and repair expenses (projects)	-3,740	-7,997
Operating expenses with related parties	-10,107	-12,413
Miscellaneous	-11,893	-3,375
TOTAL	-42,903	-49,277

The Other operating expenses decreased by 6,374 KEUR to 42,903 KEUR.

The decrease in current year's sales/agency expenses is mainly related to the lack of a sale compairing to the sale of the office and retail part of the Warsaw HUB project last year (4,360 KEUR compared to last year).

Also the decreased audit, legal and tax expenses are connected with the lack of a sale compairing to the sale of the Warsaw HUB last year (4,157 KEUR compared to last year).

The rental guarantee expenses increased which is due to the rental guarantee payments related to the sale of the office and retail part of the Warsaw HUB.

Other miscellaneous expenses increased significantly which is due to the loss on the sale of the Warsaw HUB Hotel.

The various items comprising the costs of Property Development Inventories are as follows:

23. COST OF PROPERTY DEVELOPMENT INVENTORIES

	2023	2022
Movement in inventory	-45,425	2,582
Purchases (*)	-14,850	-19,752
	-60,275	-17,170

The increase in the Cost of Property Development Inventories is connected with the sale of the related residential project as well as the sale of certain plots in current year (we refer to the revenue section above).

Purchases (mainly from related parties) related to Investment Property projects are not included in the above purchases, as those have directly been recorded on IP. It concerns an amount of 89,649 KEUR (vs 79,381 KEUR in 2022).

^(*) See Note 28.2

24. FINANCE INCOME AND FINANCE COSTS

The various items comprising the financial income and financial costs are as follows:

	2023	2022
Interest income	42,607	18,803
Other interest and finance income		797
Foreign exchange gains	13,133	
Total finance income	55,740	19,600
Interest expense	-24,564	-18,687
Other interest and finance costs	-12,636	-10,223
Foreign exchange losses		-10,081
Total finance costs	-37,200	-38,991

The interest income mainly includes interests on loans receivable from related parties.

It is to be noted that interest expenses related to (not yet delivered) Investment Property projects are not included in the above 2023 and 2022 figures, as those have directly been capitalized on IP. It concerns an amount of 27,652 KEUR (vs. 14,097 KEUR last year).

The interest expenses mainly relate to interests on bank loans, bonds and to a lesser extent on related party financial payables. Financing costs on projects under construction are capitalized while financing costs on delivered/income generating projects are expensed.

The other finance costs include the amortization of (capitalized) bond issue and bank (re-)financing expenses. In addition, the financial impact of the present value calculation of the finance lease liabilities in accordance with IFRS 16 is included (for an amount of 4,551 KEUR). In this respect, further reference is made to note 16.

The foreign exchange gains are mainly the result of the relative strengnhtening of the PLN vs. the EUR (mainly related to the conversion at spot rate of the outstanding (EUR) bank loans in Polish entities). It concerns a snapshot per year-end, impact of which mainly depends on the evolution of the EUR/PLN exchange rate.

All financial income and expenses mentioned in the table above are related to financial instruments measured at amortized cost.

25. INCOME TAXES

Income tax expense recognized in the consolidated income statement:

31/12/2023	31/12/2022
-3,512	-46,426
9,638	38,422
6,126	-8,004
	-3,512 9,638 6,126

The deferred tax expenses are mainly related to the gain of 4,298 KEUR which is related to the reversal of deferred tax liabilities in connection with the sale of the HUB Hotel, the loss of -1,232 KEUR which is related to the reversal of deferred tax liabilities in connection with the sale of the Postepu project and the loss of -387 KEUR which is related

to the reversal of deferred tax liabilities in connection with the sale of the NCL(Lodz) project.

The decrease in current income tax compared to last year (42,914 KEUR) is connected with the sale of the Warsaw HUB in 2022 (2 office towers and part of the retail).

The tax charge on the Company's result before taxes differs from the theoretical amount that would have resulted from applying the average applicable tax rates to the profits of the consolidated companies.

The income tax expense for the period can be reconciled to the accounting profit as follows:

in KEUR	31/12/2023	31/12/2022
Result before income taxes	-33,139	47,431
Income tax expense calculated at 19%	6,296	-9,012
Effect of different tax rates in other jurisdictions	1,014	861
Effect of non-deductible expenses	-7,433	-1,089
Effect of revenue that is exempt from taxation	2,571	54
Effect of use/recognition of previously unrecognized tax losses	390	54
Effect of current year losses for which no DTA is recognized	-874	-2,563
Effect of tax incentives not recognized in the income statement	3,734	2,555
Effect of under/over-accrued in previous years	-2,099	959
Effect of change in local tax rates	0	0
Effect of other tax increases	0	0
Reversal cumul DTL in connection with Flisac sale	0	247
Reversal cumul DTL in connection with HUB Hotel (asset) sale	4,298	0
Reversal cumul DTL in connection with Lodz (asset) sale	-387	0
Reversal cumul DTA in connection with Postepu (asset) sale	-1,232	0
Other	-153	-70
INCOME TAX EXPENSE RECOGNISED IN INCOME STATEMENT	6,126	-8,004

The theoretical tax rate used for the above reconciliation is the (Polish) statutory corporate tax rate of 19% payable by corporate entities in Poland on taxable profits under tax law.

The relative significant amount of non-deductible expenses is related to withholding taxes on received interest.

The effect of revenue that is exempt from taxation mainly relates to received gains on exchange differences, who are exempted of corporate tax.

26. CONTINGENT LIABILITIES AND CONTINGENT ASSETS

26.1. (BANK) GUARANTEES

All external borrowings of the subsidiaries are secured by corporate guarantees and/or suretyship agreements issued by Granbero Holdings Ltd. These guarantees cover cash deficiency risk, cost overrun, completion risk and interest & repayment shortfall risk. No calls on the guarantees were made in 2023 and 2022.

Company	Project name	Amount of bank loan-books				Corporate guarantees as per 31/12/2023
POLAND			,			Guarantee by Granbero Holdings Ltd.
Apollo Invest Sp. z o.o.	The Warsaw UNIT	KEUR	177,500			Suretyship agreement (mainly including cost overrun, own contribution input, claim amounts)
Estima Sp. z o.o.	Kreo	KEUR	9,800			
Ghelamco Craft sp. z o.o. (former GP 2						
Sp. z o.o.Synergy SKA)	Craft (Katowice)	KEUR	10,700			
The Bridge sp. z o.o. (former Isola SKA)	The Bridge (former Bellona Tower)	KEUR	26,000	KEUR	26,000	Suretyship agreement
Ghelamco Towarowa sp. z o.o. (former GP1 Azalia SKA)	VIBE	KEUR	7,500	KEUR	7,500	Suretyship agreement
Ghelamco Towarowa sp. z o.o. (former GP1 Azalia SKA)	VIBE	KEUR	17,004	KEUR	-	Suretyship agreement (mainly including cos overrun, own contribution input, claim amounts

No corporate guarantees were given by the Company to ensure repayment of the bank loans of the related parties (under the common control of the ultimate shareholders) at 31 December 2023 (but not subsidiary of the Company).

The Company does not apply cross liability, meaning that Granbero Holdings Ltd does not guarantee loans of affiliates belonging to other Ghelamco holdings.

26.2. REPRESENTATIONS AND WARRANTIES PROVIDED WITH RESPECT TO THE REAL ESTATE PROJECTS SOLD

As a seller of shares of its subsidiaries, the Company acts as a guarantor with respect to the representations and warranties contained in the real estate sales contracts concluded in the past. This mainly concerns representations regarding the title on shares, property, permit matters, technical matters, financial matters, tax matters and contractual matters. The Company's liability for the breach of these representations and warranties generally covers a period of 2 to 3 years from the date of sale (except representations regarding the tax matters covering the period of five to seven years in accordance with local regulations).

Management's past experience shows that the Company receives very limited amounts of warranty claims on its properties. Based on its assessment of the risk, the Company has not deemed it necessary to recognize any provision for representations and warranty obligations.

26.3. GUARANTEES RECEIVED FROM THE CONTRACTORS

The statutory warranty obligations of construction service providers cover the risk of structural and other defects of the properties. Construction service providers (including related parties of the Company) in Poland have a legal obligation to remediate any structural defects that become apparent within the first five years after completion of the construction for structural elements. Shorter guarantee periods apply for other elements, depending on the nature of such elements (each sub-contractor bears similar "back-to-back" obligations).

26.4. SECURITIES ON ASSETS

Special Purpose Vehicles (SPV's) entering into external financing are offering following collateral:

- first ranking ceiling mortgage on the property belonging to the SPV (land + buildings)
- · registered pledge on the borrower's shares;
- assignment of most receivables (inter alia leases, rents, sales, performance bonds, insurance income, ...);
- · cash deficiency/cost overrun (letter of comfort) by the shareholder (if applicable);
- · submission to execution.

No cross guarantees on assets have been granted by the different SPV's, nor other types of suretyships, cost overruns or debt service commitments.

27. COMMITMENTS

27.1. (CAPITAL) COMMITMENTS

(Capital and other) expenditure contracted for at the balance sheet date but not yet incurred is as follows:

	2023	2022
Architectural and Engineering contracts	7404	7004
Construction contracts	98,331	124,705
Purchase of land plots	8,422	8,422
Total	105,495	140,932

The evolution in the (capital) commitments goes together with the progress on the construction of the investment properties and the start up of new projects. The decrease is in line with the development of the new projects The Bridge, Kreo, Craft, Bliskie Piaseczno phase II and Vibe.

ACQUISITION CONTRACTS

At 31 December 2022, an agreement was signed for the acquisition of a land plot for a total amount of 44,500K PLN. The Company paid already an advance of 5,000K PLN.

SERVICES AND (SUB)CONTRACTOR AGREEMENTS

As a developer of commercial and residential properties, the Company is committed to continue the realisation of properties under the contracts with construction companies, often in cooperation with <u>related parties</u> of the Company.

As to the above architectural and engineering contracts and construction contracts, expenditures are spread over the coming 2 to 3 years, depending on management decision to move forward with the involved projects.

The Company in addition declares sufficient flexibility on the commitments, as significant part of those commitments are contracted with related party entities belonging to the Development Holding.

For the on-going construction contracts, the respective SPV's concluded binding construction financing contracts with different banks.

Main construction contracts in the above overview relate to the following projects:

- · Warsaw UNIT (approx. 59,000 sqm office space): 118 KEUR
- · The Bridge (approx. 47,500 sqm office space): 63,335 KEUR
- · Kreo (approx. 23,700 sqm office space): 7,245 KEUR
- · Craft (approx. 26,000 sqm office space): 8,401 KEUR
- · Groen phase 2 (approx.. 7,600 sqm apartements): 1,403 KEUR
- · Bliskie Piaseczno phase 2 (approx. 6,700 sqm apartements): 8,535 KEUR
- · Vibe phase 1 (approx. 15,000 sqm office space): 9,294 KEUR

27.2 RENTAL GUARANTEES

The outstanding rental guarantees at the date of 31 December 2023, are rental guarantees agreements regarding the office projects BIG, Wronia 31 and the Warsaw HUB for resp. the not leased office and parking spaces. Rental guarantee agreements have a period of 5 years. In this respect, the remaining rental guarantee provision amounts to 2,616 KEUR in the consolidated financial statements at 31/12/2023.

In prior year a total rental guarantee provision of 3,300 KEUR was recognised regarding two office projects (.BIG ,Wronia 31 and the Warsaw HUB) for resp. the not leased office and parking spaces.

28. RELATED PARTY TRANSACTIONS

The Company is together with the other Ghelamco Group (sub-)holdings, the Service Holding, the Portfolio Holding and the Property Fund – all related parties – under common control of the ultimate shareholders, Mr. & Mrs. Gheysens (together "the Consortium"). The companies which make part of the Consortium are considered related parties.

Balances and transactions between the Company and its subsidiaries have been eliminated in consolidation and are not disclosed in this note. Details of transactions between the Company and other related parties (belonging to the Investment & Development Holding, the Service Holding, the Portfolio Holding and the Property Fund Holding) are described below.

28.1. RELATIONSHIPS WITH THE DIRECTORS AND MANAGEMENT

For the year ending 31 December 2023, the Consortium (of which the Company is part) paid a total amount of approx. 12,000 KEUR (vs. 12,000 KEUR last year) to the members of the board and management committee. This amount includes management service fees charged by the Management Committee members to the legal entities included in the scope of these consolidated financial statements. The Company, in turn, paid a total amount of approx. 5,000 KEUR (vs 5,000 KEUR last year) to the members of the board and the management committee.

This amount comprises the full compensation. No other short- or long-term benefits, stock option plans or other post-employment benefits have been granted to the members of the board and the management committee.

28.2. TRADING TRANSACTIONS: PURCHASE OF CONSTRUCTION, ENGINEERING AND OTHER RELATED SERVICES FROM RELATED PARTIES

CONSTRUCTION AND DEVELOPMENT SERVICES

The Company has entered into property development and construction contracts with property development and construction companies ("Contractors") – the indirect subsidiaries of the Service Holding (International Real Estate Services NV (parent company of Ghelamco's "Service Holding")):

· Ghelamco Poland with its registered office in Warsaw;

This entity provides services to the real estate companies of the Company, in accordance with the terms of the property development contracts, including but not limited to:

- obtaining pre-approvals and design documents necessary to the development of the project;
- performing construction works in accordance with the required permits, approvals, regulations, plans and specifications;
- ordering materials and equipment necessary for completion of the construction works:
- entering into contracts with utility providers, other entities and authorities, enabling exploitation of the constructed buildings;
- · obtaining required occupancy permits;

- ensuring compliance with local regulations, namely regarding safety, fire protection, labour and health conditions, construction law;
- maintaining insurance in relation to the construction works throughout the entire construction period.

In accordance with the conditions of the property development contracts, the Contractor has the right to use building sites during the entire period of construction. The Contractor transfers this right to use the site, together with the developed buildings, to the Company after the occupancy permit has been granted by the local authorities or after signature of the building's delivery protocol between the Company's real estate company and the Contractor. The Contractor retains an obligation to remedy all defects noted in the minutes of hand-over from the Company to the company and its tenants (when tenants take possession of their premises).

Construction service providers (including Contractors) in Poland have a legal obligation to bear repair costs of any construction defects that become apparent within a warranty period after the construction is completed. The Contractors have an obligation to remedy all structural construction defects that become apparent during the statutory warranty period of 5 years in Poland.

The price for the construction and other related services is the fixed price agreed at the inception of the contract. The payments are executed based on the invoices issued on a bi-weekly to monthly basis. With regards to completed and handed-over works, the parties sign a works protocol every fortnight to month after approval by an independent project monitor appointed by the external financial party. The prices for the services reflect normal commercial terms and conditions, with average margins between 10% to 20%.

ENGINEERING AND ARCHITECTURAL DESIGN SERVICES

Safe Invest Sp. z o.o (a limited liability company registered under the laws of Poland), indirect legal subsidiary of International Real Estate Services NV, the parent company of Ghelamco's "Service Holding") coordinates engineering and architectural design services provided to the Company in accordance with terms of the respective contracts. Purchases of services from Safe Invest Sp. z o.o exceed 80% of all engineering, architectural design and other related services acquired by the Company. These services include:

- detailed functional, technical, structural and surface-related programmes and finishing work;
- · assistance in selection of engineers in charge of assignments;
- detailed preliminary architectural project and establishment of the building project in accordance with the local statutory requirements;
- establishment of all documents, permit application and verification and obtaining all approvals required to submit a building permit application and submission of a building application;
- detailed architectural implementation plan, coordination of the technical studies, definition of specifications and details;
- · supervision of the work during the entire construction period;
- assistance during the preliminary acceptance and with obtaining the operating permit;
- · commercial costs;
- \cdot legal and financial advisory.

The price of these services is determined during the feasibility phase of the property development project as a function of the investment value of the project (excluding cost to acquire land) and is usually fixed at 11.5% of the construction value of the project. This fee is paid by a real estate development entity upon achievement by Safe Invest Sp. z o.o of the milestones agreed in the contract (approval of the preliminary design, submission of the building permit file, implementation file, achievement of commercial goals, etc.). The prices for the services reflect normal commercial terms and conditions as locally in place.

28.3. ACQUISITIONS AND DISPOSALS OF SHARES AND OTHER RELATED PARTY TRANSACTIONS

2023

In December 2023, Ghelamco Poland Holding Sp.z.o.o. acquired a minimum stake of 4.77% in a related party, Ghelamco Invest NV, for an amount of 17.4 MEUR. The management has opted to invest in Ghelamco Invest NV, as the company is exploring new techniques such as datacenters resulting in building up expertise that can be shared with her Polish operations. The Polish operations of the group will be able to take a headstart in applying these techniques in their territory.

2022

No other significant transactions with related parties took place in 2022.

OTHER

The excess cash balances generated by the Company's real estate development activities can, besides being reinvested in the entities belonging to the Investment Holding, to an extent and within the requirements of the terms and conditions of the recent bond issues, also invested in entities belonging to the Ghelamco Development Holding and Portfolio Holding in form of short and long-term loans.

Above described related party transactions and balances can be detailed as follows:

	31/12/2023	31/12/2022
Purchases of construction, engineering and architectural design:	-93,517	-74,561
Related party trade receivable	2,601	3,225
Related party trade accounts payable	-45,128	-29,382
Related party investments	17,000	-
related party non-current loans receivable related party current loans receivable	737,082	579,418 -
related party interests receivable	64,157	71,553
related party C/A receivable	6,563	111,985
Related party non-current loans payable	-9,591	-8,316
Related party interests payable	-1,571	-962
Related party C/A payable	-	-

The increase in related party non-current loans receivable resulted from reclass of 105 MEUR from related party C/A receivable in current year.

Additionally the Company has acquired a related party investments for an amount of 17 MEUR.

The decrease in related party C/A receivable and related party interests receivable is due to the reclassification of the short-term current account position with Ghelamco Group NV and the related capitalized interest balance into a long term loan agreement.

During 2023 the Group restructured its intragroup financing structure and related outstanding balances converting current accounts and related party interest receivables with Ghelamco Group NV into long-term (investment) loans, carrying an applicable long-term arm's length based loan interest rate remuneration. As a result these loans to Ghelamco Group NV are presented as non-current based on the contractual agreements between parties, hereby also including accrued interest income if management intends to convert the interest balances into a new loan balance upon maturity.

29.
EVENTS AFTER
BALANCE
SHEET DATE

REDEMPTION/ISSUE OF BONDS:

After year-end, on 15 January 2024, the Company redeemed:

- i) the remaining PPP series of bonds on maturity day for the amount of 176,591 KPLN.
- ii) the remaining PPR series of bonds on maturity day for the amount of 19,515 KPLN.
- iii) the remaining PPS series of bonds on maturity day for the amount of 51,893 KPLN.

On 7 February 2024, the Company issued new bonds (within the XII bond issue programme) for an amount of 125,0000 KPLN (series PPZ2). These bonds mature on 7 February 2024 and bear an interest of WIBOR 6M + 5%.

BANK FINANCING:

Furthermore, the company was in February able to extend its existing senior loan for

The Unit project for an additional period of 1.5 years with the possibility of extension for another 1.5 years after meeting the conditions regarding the LTV ratio and debt service.

Additionally on 29 February 2024, a repayment of 15 MEUR of bank loan to Apollo Invest Sp.z o.o. was repaid to the senior lenders resulting in a reduction of the loan balance to 162.5 MEUR along with the extention of the maturity of that loan by 18 months to March 2026.

ACQUISITIONS:

The company acquired additional shares in Ghelamco Invest NV (Belgium) for a stake of 12.7% up to a 17% shareholding which represents a total investment of 64 MEUR, in view of their diversification of investments in innovative projects.

DESINVESTMENTS:

On March 7, 2024, Erato Sp. z o.o. sold a property in Warsaw for 10 MPLN net to a private investor. The property includes non-residential premises.

In February 2024 Ghelamco Craft Sp.z.o.o. has signed an agreement for a sale of Craft office project to institutional investor.

EXTERNAL EQUITY PARTNER SIGNAL CAPITAL GROUP:

In February 2024, an agreement was closed with the external equity partner Signal Capital Group (Luxembourg) for a participation in the shares (35% of the voting rights) of Apollo Invest Sp.z.o.o.. The equity partner provided additional funding for the expansion of the projects.

30. AUDITOR'S REPORT



Independent Auditors' Report on the consolidated financial statements of Granbero Holdings Ltd. as of and for the year ended 31 December 2023

Opinion

We have audited the consolidated financial statements of Granbero Holdings Ltd. ("the Company") and its subsidiaries (jointly "the Group"), which comprise the consolidated statement of financial position as at 31 December 2023, the consolidated statement of profit or loss and other comprehensive income, the consolidated statement of changes in equity and consolidated cash flow statement for the year then ended, and notes, comprising material accounting policies and other explanatory information. The total of the consolidated statement of financial position amounts to EUR 1.883.666 (000) and the consolidated statement of profit or loss shows a loss for the year of EUR 27.013 (000).

In our opinion, the consolidated financial statements give a true and fair view of the Group's equity and financial position as at 31 December 2023, and of its consolidated financial performance and its consolidated cash flows for the year then ended in accordance with IFRS Accounting Standards as issued by the International Accounting Standards Board and as adopted by the European Union.

Basis for Opinion

We conducted our audit in accordance with International Standards on Auditing (ISAs). Our responsibilities under those standards are further described in the Auditors' Responsibilities for the Audit of the Consolidated Financial Statements section of our report. We are independent of the Group in accordance with International Ethics Standards Board for Accountants Code of Ethics for Professional Accountants (IESBA Code) together with the ethical requirements that are relevant to our audit of the consolidated financial statements in Belgium and we have fulfilled our other ethical responsibilities in accordance with these requirements and the IESBA Code. We believe that the audit evidence we have obtained is sufficient and appropriate to provide a basis for our opinion.

Other Information

Management is responsible for the other information. The other information comprises section 'I. General information and performance'.

Our opinion on the consolidated financial statements does not cover the other information and we do not express any form of assurance conclusion thereon.

In connection with our audit of the consolidated financial statements, our responsibility is to read the other information and, in doing so, consider whether the other information is materially inconsistent with the consolidated financial statements or our knowledge obtained in the audit, or otherwise appears to be materially misstated.



If, based on the work we have performed, we conclude that there is a material misstatement of this other information, we are required to report that fact. We have nothing to report in this regard.

Responsibilities of Management and Those Charged with Governance for the Consolidated Financial Statements

Management is responsible for the preparation and fair presentation of the consolidated financial statements in accordance with IFRS Accounting Standards as issued by the International Accounting Standards Board and as adopted by the European Union, and for such internal control as management determines is necessary to enable the preparation of consolidated financial statements that are free from material misstatement, whether due to fraud or error.

In preparing the consolidated financial statements, management is responsible for assessing the Company's ability to continue as a going concern, disclosing, as applicable, matters related to going concern and using the going concern basis of accounting unless management either intends to liquidate the Company or to cease operations, or has no realistic alternative but to do so.

Those charged with governance are responsible for overseeing the Company's financial reporting process.

Auditor's responsibilities for the audit of the Consolidated Financial Statements

Our objectives are to obtain reasonable assurance as to whether the consolidated financial statements as a whole are free from material misstatement, whether due to fraud or error, and to issue an auditor's report that includes our opinion. Reasonable assurance is a high level of assurance, but is not a guarantee that an audit conducted in accordance with ISAs will always detect a material misstatement when it exists. Misstatements can arise from fraud or error and are considered material if, individually or in the aggregate, they could reasonably be expected to influence the economic decisions of the users taken on the basis of these consolidated financial statements.

As part of an audit in accordance with ISAs, we exercise professional judgement and maintain professional skepticism throughout the audit. We also:

Identify and assess the risks of material misstatement of the consolidated financial statements, whether due to fraud or error, design and perform audit procedures responsive to those risks, and obtain audit evidence that is sufficient and appropriate to provide a basis for our opinion. The risk of not detecting a material misstatement resulting from fraud is higher than for one resulting from error, as fraud may involve collusion, forgery, intentional omissions, misrepresentations, or the override of internal control;

 Obtain an understanding of internal control relevant to the audit in order to design audit procedures that are appropriate in the circumstances, but not for the purpose of expressing an opinion on the effectiveness of the Group's internal control;



- Evaluate the appropriateness of accounting policies used and the reasonableness of accounting estimates and related disclosures made by management;
- Conclude on the appropriateness of management's use of the going concern basis of accounting and, based on the audit evidence obtained, whether a material uncertainty exists related to events or conditions that may cast significant doubt on the Group's ability to continue as a going concern. If we conclude that a material uncertainty exists, we are required to draw attention in our auditors' report to the related disclosures in the consolidated financial statements or, if such disclosures are inadequate, to modify our opinion. Our conclusions are based on the audit evidence obtained up to the date of our auditors' report. However, future events or conditions may cause the Group to cease to continue as a going concern;
- Evaluate the overall presentation, structure and content of the consolidated financial statements, including the disclosures, and whether the consolidated financial statements represent the underlying transactions and events in a manner that achieves fair presentation;
- Obtain sufficient appropriate audit evidence regarding the financial information of the entities or business activities within the Group to express an opinion on the consolidated financial statements. We are responsible for the direction, supervision and performance of the group audit. We remain solely responsible for our audit opinion.

We communicate with the management regarding, among other matters, the planned scope and timing of the audit and significant audit findings, including any significant deficiencies in internal control that we identify during our audit.

Zaventem, 29 March 2024

KPMG Réviseurs d'Entreprises SRL / Bedrijfsrevisoren BV Independent auditor represented by

Filip De Bock

Réviseur d'Entreprises / Bedrijfsrevisor